#### **Sutherland**

### Sutherland

Student count

| #     | of  | classes        |
|-------|-----|----------------|
| $\pi$ | UI. | <i>LIA33E3</i> |

| ้อเน่น | ent count |         |           |          |        |           | # 0  | i classes |         |    |
|--------|-----------|---------|-----------|----------|--------|-----------|------|-----------|---------|----|
| Time   | Monday    | Tuesday | Wednesday | Thursday | Friday | Avg '1165 | Time | Monday    | Tuesday | We |
| 8      | 87        | 227     | 322       | 361      | 346    | 269       |      | 8 5       | 10      |    |
| 9      | 140       | 495     | 502       | 574      | 661    | 474       |      | 9 6       | 25      |    |
| 10     | 158       | 547     | 615       | 616      | 589    | 505       | 1    | 0 7       | 29      |    |
| 11     | 160       | 388     | 432       | 356      | 381    | 343       | 1    | 1 7       | 17      |    |
| 12     | 32        | 305     | 498       | 353      | 356    | 309       | 1    | 2 3       | 18      |    |
| 13     | 91        | 458     | 555       | 559      | 442    | 421       | 1    | 3 4       | 26      |    |
| 14     | 104       | 403     | 560       | 495      | 391    | 391       | 1    | 4 5       | 23      |    |
| 15     | 60        | 431     | 453       | 311      | 276    | 306       | 1    | 5 4       | 22      |    |
| 16     | 43        | 304     | 222       | 190      | 150    | 182       | 1    | 6 2       | 16      |    |
| 17     | 20        | 258     | 105       | 128      | 60     | 114       | 1    | 7 1       | 12      |    |
| 18     | 0         | 138     | 70        | 107      | 0      | 105       | 1    | 8 0       | 6       |    |
| 19     | 0         | 83      | 48        | 78       | 0      | 70        | 1    | 9 0       | 4       |    |
| 20     | 0         | 26      | 35        | 50       | 0      | 37        | 2    | 0 0       | 2       |    |
| 21     | 0         | 26      | 26        | 0        | 0      | 26        | 2    | 1 0       | 2       |    |
| 22     | 0         | 0       | 0         | 0        | 0      | 0         | 2    | 2 0       | 0       |    |
| Avg    | 90        | 292     | 317       | 321      | 365    |           | Avg  | 4         | 15      |    |
|        |           |         |           |          |        |           |      |           |         |    |

| Time | Monday | Tuesday | Wednesday | Thursday | Friday | Avg '1165 |
|------|--------|---------|-----------|----------|--------|-----------|
| 8    | 5      | 10      | 19        | 15       | 17     | 13        |
| 9    | 6      | 25      | 29        | 28       | 30     | 24        |
| 10   | 7      | 29      | 33        | 30       | 31     | 26        |
| 11   | 7      | 17      | 24        | 21       | 22     | 18        |
| 12   | 3      | 18      | 27        | 21       | 19     | 18        |
| 13   | 4      | 26      | 29        | 31       | 23     | 23        |
| 14   | 5      | 23      | 31        | 27       | 22     | 22        |
| 15   | 4      | 22      | 24        | 18       | 16     | 17        |
| 16   | 2      | 16      | 13        | 7        | 8      | 9         |
| 17   | 1      | 12      | 6         | 5        | 4      | 6         |
| 18   | 0      | 6       | 5         | 4        | 0      | 5         |
| 19   | 0      | 4       | 4         | 3        | 0      | 4         |
| 20   | 0      | 2       | 3         | 2        | 0      | 2         |
| 21   | 0      | 2       | 2         | 0        | 0      | 2         |
| 22   | 0      | 0       | 0         | 0        | 0      | 0         |
| Avg  | 4      | 15      | 18        | 16       | 19     |           |

Notes: FC\_SPACE\_UTL\_VW - Space Utilization by Program View

Removed columns ACAD\_PROG, FC\_PRGM\_ENRL, SCHEDULED\_HRS, FC\_PRGM\_RM\_UTL

Removed activity that began after May 23, 2016

Removed activity that ended before May 23, 2016

Consolidated Sutherland campus buildings (Brealey, Wellness, Fieldhouse, & KTTC)

Course start time that was not on the hour was rounded down (e.g. 8:20 to 8:00)

Course end time that was not on the hour was rounded up (e.g. 8:20 to 9:00)

Top 10% indicated by red cells and text

Avg. '1165 column Top 10% indicated by yellow cells and text

Does not include courses lists in the 'Sched. of Class data missing' tab

Does not include Facilities one off room bookings

#### <u>Frost</u>

#### <u>Frost</u>

Student count

| Time | Monday | Tuesday | Wednesday | Thursday | Friday | Avg '1165 | Time | Monday | Tuesday | Wednesday | Thursday | Friday | Avg '1165 |
|------|--------|---------|-----------|----------|--------|-----------|------|--------|---------|-----------|----------|--------|-----------|
| 8    | 244    | 50      | 87        | 196      | 57     | 127       | 5    | 8 4    | 5       | 6         | 9        | 3      | 5         |
| 9    | 293    | 99      | 238       | 245      | 145    | 204       | ę    | 14     | 15      | 18        | 19       | 19     | 17        |
| 10   | 51     | 174     | 273       | 245      | 94     | 167       | 10   | 11     | 18      | 21        | 19       | 18     | 17        |
| 11   | 49     | 189     | 273       | 125      | 116    | 150       | 11   | . 10   | 19      | 21        | 17       | 18     | 17        |
| 12   | 49     | 103     | 85        | 116      | 60     | 83        | 12   | 2 10   | 13      | 11        | 13       | 13     | 12        |
| 13   | 49     | 309     | 221       | 173      | 88     | 168       | 13   | 10     | 22      | 18        | 20       | 16     | 17        |
| 14   | 49     | 131     | 253       | 177      | 56     | 133       | 14   | . 10   | 17      | 19        | 20       | 15     | 16        |
| 15   | 4      | 149     | 208       | 87       | 34     | 96        | 15   | 8      | 17      | 17        | 15       | 11     | 14        |
| 16   | 3      | 79      | 3         | 17       | 9      | 22        | 16   | 5 7    | 10      | 7         | 8        | 8      | 8         |
| 17   | 17     | 57      | 3         | 36       | 3      | 23        | 17   | 8      | 10      | 7         | 9        | 7      | 8         |
| 18   | 17     | 43      | 3         | 36       | 3      | 20        | 18   | 8 8    | 9       | 9         | 9        | 7      | 8         |
| 19   | 3      | 43      | 3         | 24       | 3      | 15        | 19   | 7      | 9       | 9         | 8        | 7      | 8         |
| 20   | 0      | 0       | 0         | 21       | 0      | 21        | 20   | 0 0    | 0       | 0         | 1        | 0      | 1         |
| 21   | 0      | 0       | 0         | 0        | 0      | 0         | 21   | . 0    | 0       | 0         | 0        | 0      | 0         |
| 22   | 0      | 0       | 0         | 0        | 0      | 0         | 22   | 0      | 0       | 0         | 0        | 0      | 0         |
| Avg  | 69     | 119     | 138       | 115      | 56     |           | Avg  | 9      | 14      | 14        | 13       | 12     |           |

Notes: FC\_SPACE\_UTL\_VW - Space Utilization by Program View

Removed columns ACAD\_PROG, FC\_PRGM\_ENRL, SCHEDULED\_HRS, FC\_PRGM\_RM\_UTL

Removed activity that began after May 23, 2016

Removed activity that ended before May 23, 2016

Consolidated Lindsay campus buildings (Frost, Heavy Equipment, Law & Arbour, Fieldhouse & Resource Drilling)

Course start time that was not on the hour was rounded down (e.g. 8:20 to 8:00)

Course end time that was not on the hour was rounded up (e.g. 8:20 to 9:00)

Top 10% indicated by red cells and text

Avg. '1165 column Top 10% indicated by yellow cells and text

Does not include courses lists in the 'Sched. of Class data missing' tab

Does not include Facilities one off room bookings

## <u>Cobourg</u>

#### <u>Cobourg</u>

Student count

| # of | classes |
|------|---------|
|------|---------|

|      | oneooune |         |           |          |        |           | -    | 0100000 |         |           |          |        |           |
|------|----------|---------|-----------|----------|--------|-----------|------|---------|---------|-----------|----------|--------|-----------|
| Time | Monday   | Tuesday | Wednesday | Thursday | Friday | Avg '1165 | Time | Monday  | Tuesday | Wednesday | Thursday | Friday | Avg '1165 |
| 8    | 0        | 0       | 0         | 0        | 0      | 0         | 3    | 0       | 0       | 0         | 0        | 0      | 0         |
| 9    | 14       | 14      | 41        | 14       | 42     | 25        | ç    | 9       | 9       | 12        | 9        | 11     | 10        |
| 10   | 14       | 14      | 41        | 14       | 42     | 25        | 10   | 9       | 9       | 12        | 9        | 11     | 10        |
| 11   | 14       | 14      | 41        | 14       | 42     | 25        | 11   | . 9     | 9       | 12        | 9        | 11     | 10        |
| 12   | 14       | 17      | 40        | 43       | 0      | 29        | 12   | 9       | 11      | 9         | 13       | 0      | 11        |
| 13   | 14       | 31      | 14        | 43       | 26     | 26        | 13   | 9       | 12      | 0         | 13       | 2      | 9         |
| 14   | 14       | 31      | 27        | 43       | 26     | 28        | 14   | . 9     | 12      | 0         | 13       | 2      | 9         |
| 15   | 0        | 14      | 13        | 26       | 0      | 18        | 15   | 0       | 1       | 0         | 2        | 0      | 2         |
| 16   | 0        | 0       | 13        | 26       | 0      | 20        | 10   | i 0     | 0       | 0         | 2        | 0      | 2         |
| 17   | 0        | 0       | 0         | 26       | 0      | 26        | 17   | 0       | 0       | 0         | 2        | 0      | 2         |
| 18   | 0        | 15      | 0         | 2        | 0      | 9         | 18   | 0       | 12      | 0         | 11       | 0      | 12        |
| 19   | 0        | 15      | 0         | 2        | 0      | 9         | 19   | 0       | 12      | 0         | 11       | 0      | 12        |
| 20   | 0        | 13      | 0         | 0        | 0      | 13        | 20   | 0 0     | 1       | 0         | 0        | 0      | 1         |
| 21   | 0        | 0       | 0         | 0        | 0      | 0         | 21   | . 0     | 0       | 0         | 0        | 0      | 0         |
| 22   | 0        | 0       | 0         | 0        | 0      | 0         | 22   | 0       | 0       | 0         | 0        | 0      | 0         |
| Avg  | 14       | 18      | 29        | 23       | 36     |           | Avg  | 9       | 9       | 11        | 9        | 7      |           |

Notes: FC\_SPACE\_UTL\_VW - Space Utilization by Program View

Removed columns ACAD\_PROG, FC\_PRGM\_ENRL, SCHEDULED\_HRS, FC\_PRGM\_RM\_UTL

Removed activity that began after May 23, 2016

Removed activity that ended before May 23, 2016

Course start time that was not on the hour was rounded down (e.g. 8:20 to 8:00)

Course end time that was not on the hour was rounded up (e.g. 8:20 to 9:00)

Top 10% indicated by red cells and text

Avg. '1165 column Top 10% indicated by yellow cells and text

Does not include courses lists in the 'Sched. of Class data missing' tab

Does not include Facilities one off room bookings

#### Haliburton

#### Haliburton

Student count

| ш | <b>۔</b> ۲ | - |        |
|---|------------|---|--------|
| # | 0L         | C | lasses |

| otuc |        |         |           |          |        |           | # 01 | 0103353 |         |           |
|------|--------|---------|-----------|----------|--------|-----------|------|---------|---------|-----------|
| Time | Monday | Tuesday | Wednesday | Thursday | Friday | Avg '1165 | Time | Monday  | Tuesday | Wednesday |
| 8    | 0      | 0       | 0         | 0        | 0      | 0         | 8    | 0       | 0       | C         |
| 9    | 0      | 0       | 0         | 0        | 0      | 0         | 9    | 0       | 0       | C         |
| 10   | 0      | 0       | 0         | 0        | 0      | 0         | 10   | 0       | 0       | C         |
| 11   | 0      | 0       | 0         | 0        | 0      | 0         | 11   | 0       | 0       | C         |
| 12   | 0      | 0       | 0         | 0        | 0      | 0         | 12   | 0       | 0       | C         |
| 13   | 0      | 0       | 0         | 0        | 0      | 0         | 13   | 0       | 0       | C         |
| 14   | 0      | 0       | 0         | 0        | 0      | 0         | 14   | 0       | 0       | C         |
| 15   | 0      | 0       | 0         | 0        | 0      | 0         | 15   | 0       | 0       | C         |
| 16   | 0      | 0       | 0         | 0        | 0      | 0         | 16   | 0       | 0       | C         |
| 17   | 0      | 0       | 0         | 0        | 0      | 0         | 17   | 0       | 0       | C         |
| 18   | 0      | 0       | 0         | 0        | 0      | 0         | 18   | 0       | 0       | C         |
| 19   | 0      | 0       | 0         | 0        | 0      | 0         | 19   | 0       | 0       | C         |
| 20   | 0      | 0       | 0         | 0        | 0      | 0         | 20   | 0       | 0       | C         |
| 21   | 0      | 0       | 0         | 0        | 0      | 0         | 21   | 0       | 0       | C         |
| 22   | 0      | 0       | 0         | 0        | 0      | 0         | 22   | 0       | 0       | C         |
| Avg  |        |         |           |          |        |           | Avg  |         |         |           |

| 5 | Time | Monday | Tuesday | Wednesday | Thursday | Friday | Avg '1165 |
|---|------|--------|---------|-----------|----------|--------|-----------|
| 0 | 8    | 0      | 0       | 0         | 0        | 0      | 0         |
| 0 | 9    | 0      | 0       | 0         | 0        | 0      | 0         |
| 0 | 10   | 0      | 0       | 0         | 0        | 0      | 0         |
| 0 | 11   | 0      | 0       | 0         | 0        | 0      | 0         |
| 0 | 12   | 0      | 0       | 0         | 0        | 0      | 0         |
| 0 | 13   | 0      | 0       | 0         | 0        | 0      | 0         |
| 0 | 14   | 0      | 0       | 0         | 0        | 0      | 0         |
| 0 | 15   | 0      | 0       | 0         | 0        | 0      | 0         |
| 0 | 16   | 0      | 0       | 0         | 0        | 0      | 0         |
| 0 | 17   | 0      | 0       | 0         | 0        | 0      | 0         |
| 0 | 18   | 0      | 0       | 0         | 0        | 0      | 0         |
| 0 | 19   | 0      | 0       | 0         | 0        | 0      | 0         |
| 0 | 20   | 0      | 0       | 0         | 0        | 0      | 0         |
| 0 | 21   | 0      | 0       | 0         | 0        | 0      | 0         |
| 0 | 22   | 0      | 0       | 0         | 0        | 0      | 0         |
|   | Avg  |        |         |           |          |        |           |

Notes: FC\_SPACE\_UTL\_VW - Space Utilization by Program View

Removed columns ACAD\_PROG, FC\_PRGM\_ENRL, SCHEDULED\_HRS, FC\_PRGM\_RM\_UTL

Removed activity that began after May 23, 2016

Removed activity that ended before May 23, 2016

Course start time that was not on the hour was rounded down (e.g. 8:20 to 8:00)

Course end time that was not on the hour was rounded up (e.g. 8:20 to 9:00)

Top 10% indicated by red cells and text

Avg. '1165 column Top 10% indicated by yellow cells and text

Does not include courses lists in the 'Sched. of Class data missing' tab

Does not include Facilities one off room bookings

## <u>Off</u>

Student count

| C | f | f |  |
|---|---|---|--|
|   |   |   |  |

# of classes

| Otuu | entcount |         |           |          |        |           | 11 01 | Classes |         |           |          |        |           |
|------|----------|---------|-----------|----------|--------|-----------|-------|---------|---------|-----------|----------|--------|-----------|
| Time | Monday   | Tuesday | Wednesday | Thursday | Friday | Avg '1165 | Time  | Monday  | Tuesday | Wednesday | Thursday | Friday | Avg '1165 |
| 8    | 39       | 75      | 68        | 0        | 0      | 61        | 8     | 2       | 2       | 2         | 0        | 0      | 2         |
| 9    | 39       | 105     | 96        | 14       | 0      | 64        | 9     | 2       | 3       | 4         | 1        | 0      | 3         |
| 10   | 39       | 75      | 96        | 14       | 32     | 51        | 10    | 2       | 2       | 4         | 1        | 1      | 2         |
| 11   | 39       | 75      | 96        | 14       | 10     | 47        | 11    | 2       | 2       | 4         | 1        | 1      | 2         |
| 12   | 39       | 105     | 82        | 0        | 0      | 75        | 12    | 2       | 3       | 0         | 0        | 0      | 3         |
| 13   | 53       | 75      | 96        | 0        | 0      | 75        | 13    | 3       | 2       | 0         | 0        | 0      | 3         |
| 14   | 53       | 151     | 96        | 0        | 0      | 100       | 14    | 3       | 5       | 0         | 0        | 0      | 4         |
| 15   | 53       | 89      | 96        | 0        | 0      | 79        | 15    | 3       | 3       | 0         | 0        | 0      | 3         |
| 16   | 39       | 89      | 82        | 0        | 0      | 70        | 16    | 2       | 3       | 0         | 0        | 0      | 3         |
| 17   | 39       | 118     | 82        | 0        | 0      | 80        | 17    | 2       | 4       | 0         | 0        | 0      | 3         |
| 18   | 14       | 0       | 0         | 0        | 0      | 14        | 18    | 1       | 0       | 0         | 0        | 0      | 1         |
| 19   | 14       | 0       | 0         | 0        | 0      | 14        | 19    | 1       | 0       | 0         | 0        | 0      | 1         |
| 20   | 14       | 0       | 0         | 0        | 0      | 14        | 20    | 1       | 0       | 0         | 0        | 0      | 1         |
| 21   | 14       | 0       | 0         | 0        | 0      | 14        | 21    | 1       | 0       | 0         | 0        | 0      | 1         |
| 22   | 0        | 0       | 0         | 0        | 0      | 0         | 22    | 0       | 0       | 0         | 0        | 0      | 0         |
| Avg  | 35       | 96      | 89        | 14       | 21     |           | Avg   | 2       | 3       | 4         | 1        | 1      |           |

Notes: FC\_SPACE\_UTL\_VW - Space Utilization by Program View

Removed columns ACAD\_PROG, FC\_PRGM\_ENRL, SCHEDULED\_HRS, FC\_PRGM\_RM\_UTL

Removed activity that began after May 23, 2016

Removed activity that ended before May 23, 2016

Consolidated Off campus buildings (Off, PRHC, PTBOMUSEUM)

Course start time that was not on the hour was rounded down (e.g. 8:20 to 8:00)

Course end time that was not on the hour was rounded up (e.g. 8:20 to 9:00)

Top 10% indicated by red cells and text

Avg. '1165 column Top 10% indicated by yellow cells and text

Does not include courses lists in the 'Sched. of Class data missing' tab

Does not include Facilities one off room bookings

#### All Campuses

#### All Campuses # of classes

Student count

| Time | Monday | Tuesday | Wednesday | Thursday | Friday | Avg '1165 |
|------|--------|---------|-----------|----------|--------|-----------|
| 8    | 370    | 352     | 477       | 557      | 403    | 432       |
| 9    | 486    | 713     | 877       | 847      | 848    | 754       |
| 10   | 262    | 810     | 1025      | 889      | 757    | 749       |
| 11   | 262    | 666     | 842       | 509      | 549    | 566       |
| 12   | 134    | 530     | 705       | 512      | 416    | 459       |
| 13   | 207    | 873     | 886       | 775      | 556    | 659       |
| 14   | 220    | 716     | 936       | 715      | 473    | 612       |
| 15   | 117    | 683     | 770       | 424      | 310    | 461       |
| 16   | 85     | 472     | 320       | 233      | 159    | 254       |
| 17   | 76     | 433     | 190       | 190      | 63     | 190       |
| 18   | 31     | 196     | 73        | 145      | 3      | 90        |
| 19   | 17     | 141     | 51        | 104      | 3      | 63        |
| 20   | 14     | 39      | 35        | 71       | 0      | 40        |
| 21   | 14     | 26      | 26        | 0        | 0      | 22        |
| 22   | 0      | 0       | 0         | 0        | 0      | 0         |

| Time | Monday | Tuesday | Wednesday | Thursday | Friday | Avg '1165 |
|------|--------|---------|-----------|----------|--------|-----------|
| 8    | 11     | 17      | 27        | 24       | 20     | 20        |
| 9    | 31     | 52      | 63        | 57       | 60     | 53        |
| 10   | 29     | 58      | 70        | 59       | 61     | 55        |
| 11   | 28     | 47      | 61        | 48       | 52     | 47        |
| 12   | 24     | 45      | 47        | 47       | 32     | 39        |
| 13   | 26     | 62      | 47        | 64       | 41     | 48        |
| 14   | 27     | 57      | 50        | 60       | 39     | 47        |
| 15   | 15     | 43      | 41        | 35       | 27     | 32        |
| 16   | 11     | 29      | 20        | 17       | 16     | 19        |
| 17   | 11     | 26      | 13        | 16       | 11     | 15        |
| 18   | 9      | 27      | 14        | 24       | 7      | 16        |
| 19   | 8      | 25      | 13        | 22       | 7      | 15        |
| 20   | 1      | 3       | 3         | 3        | 0      | 3         |
| 21   | 1      | 2       | 2         | 0        | 0      | 2         |
| 22   | 0      | 0       | 0         | 0        | 0      | 0         |
| Avg  | 17     | 35      | 34        | 37       | 31     |           |

Notes: FC\_SPACE\_UTL\_VW - Space Utilization by Program View

475

164

Avg

Removed columns ACAD\_PROG, FC\_PRGM\_ENRL, SCHEDULED\_HRS, FC\_PRGM\_RM\_UTL

459

378

Removed activity that began after May 23, 2016

Removed activity that ended before May 23, 2016

Summation of all activity - Sutherland, Frost, Cobourg, Haliburton, Off campuses

515

Course start time that was not on the hour was rounded down (e.g. 8:20 to 8:00)

Course end time that was not on the hour was rounded up (e.g. 8:20 to 9:00)

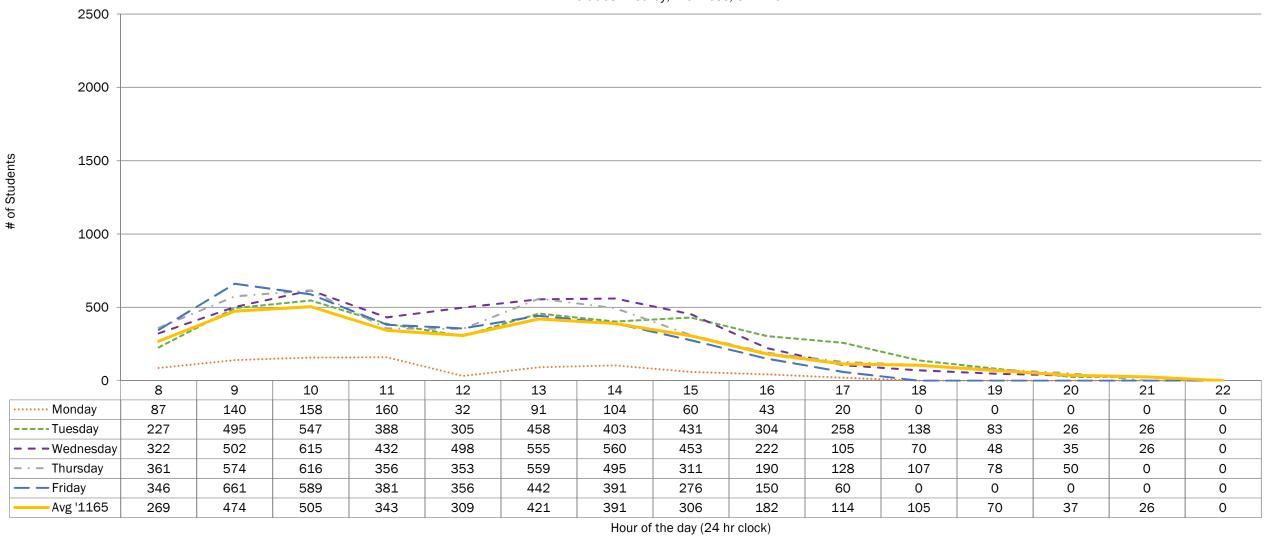
Top 10% indicated by red cells and text

Avg. '1165 column Top 10% indicated by yellow cells and text

Does not include courses lists in the 'Sched. of Class data missing' tab

Does not include Facilities one off room bookings

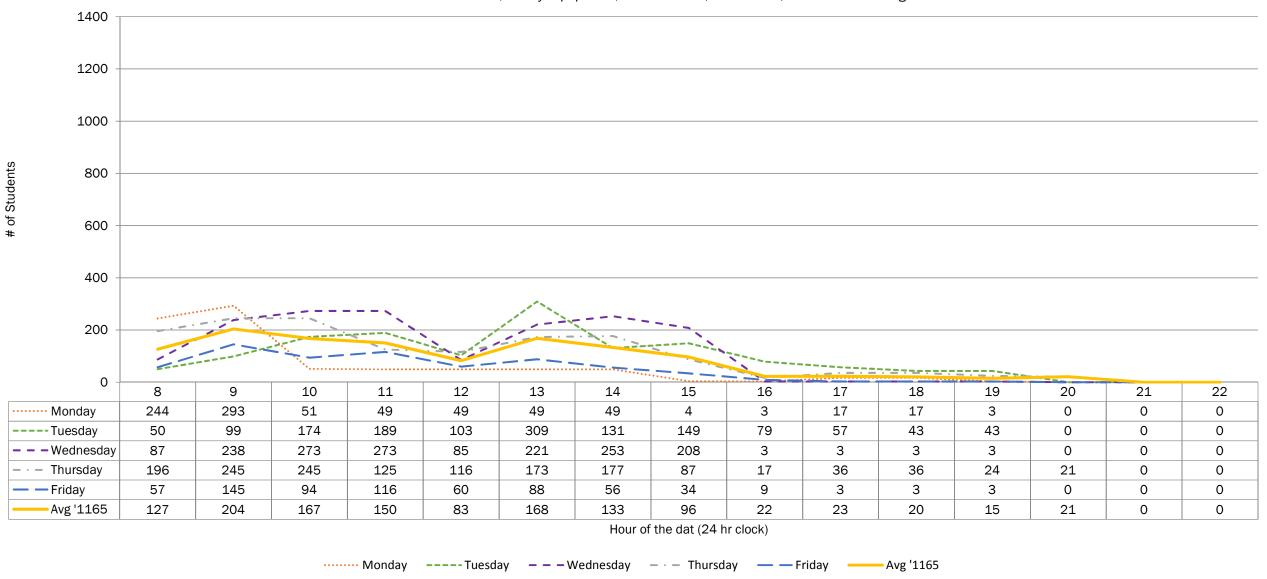
# Spring (1165) Student Activity - Sutherland Campus Week Two Snapshot Includes Brealey, Wellness, & KTTC



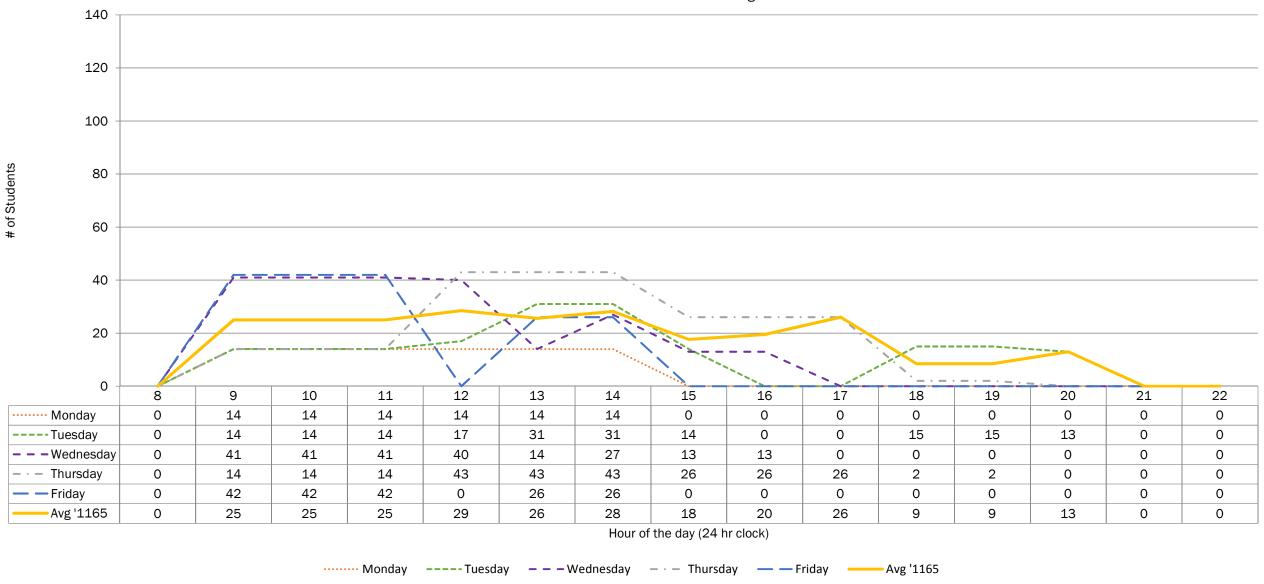
------ Monday ----- Tuesday - - - Wednesday --- Thursday ---- Friday ----- Avg '1165

Academic Operations

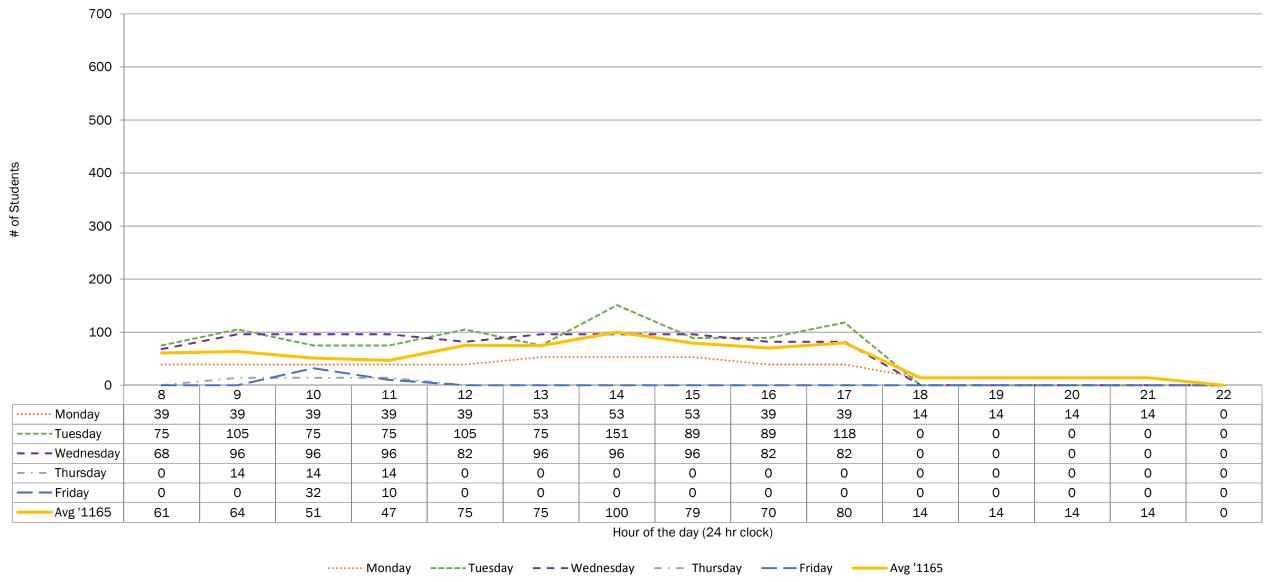
# Spring 2016 (1165) Student Activity - Frost Campus Week Two Snapshot Includes Frost, Heavy Equipment, Law & Arbour, Fieldhouse, & Resource Drilling



# Spring 2016 (1165) Student Activity - Cobourg Campus Week Two Snapshot Includes Cobourg

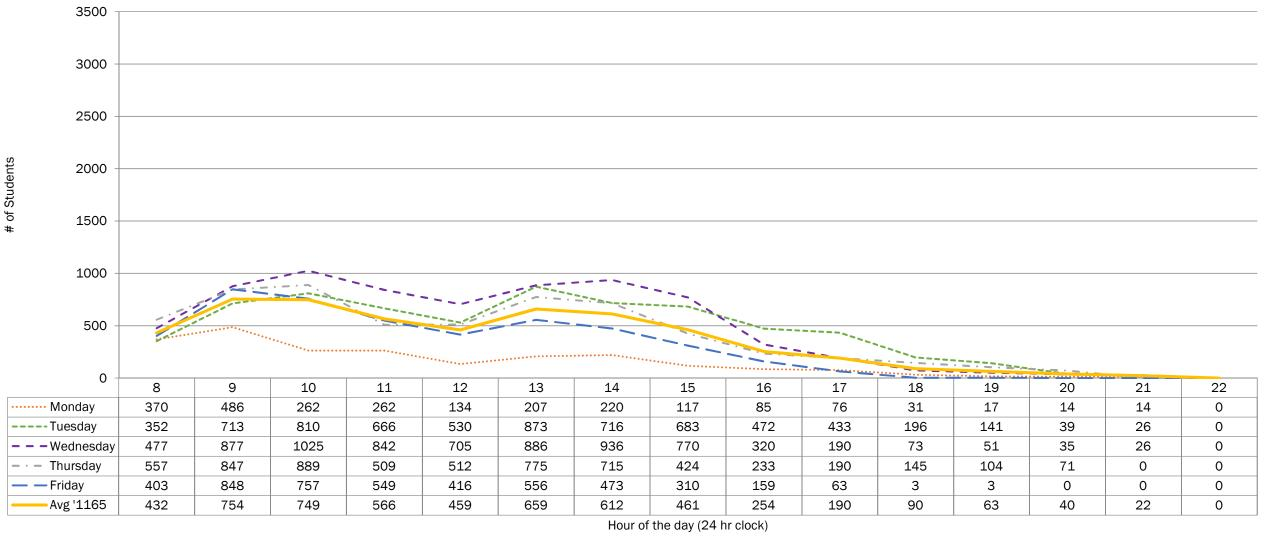


# Spring 2016 (1165) Student Activity - Off Campus Week Two Snapshot Includes Off & PRHC, PTBOMUSEUM



Academic Operations

# Spring 2016 (1165) Student Activity - All Campuses Week Two Snapshot Sutherland, Frost, Cobourg, Haliburton, & Off



----- Monday ----- Tuesday --- Wednesday --- Thursday ---- Friday ----- Avg '1165

Academic Operations