Campus Activity Charts

Spring 2017 (1175) Week Two Snapshot

Sutherland

Student count

Sutherland

of classes

| Time | Monday | Tuesday | Wednesday | Thursday | Friday | Avg '1175 |
|------|--------|---------|-----------|----------|--------|-----------|
| | | - | | | - | |
| 8 | 168 | 436 | 577 | 509 | 496 | 437 |
| 9 | 229 | 620 | 684 | 672 | 666 | 574 |
| 10 | 212 | 791 | 709 | 662 | 605 | 596 |
| 11 | 230 | 477 | 560 | 529 | 480 | 455 |
| 12 | 41 | 622 | 536 | 623 | 530 | 470 |
| 13 | 261 | 695 | 747 | 706 | 553 | 592 |
| 14 | 253 | 625 | 828 | 777 | 534 | 603 |
| 15 | 288 | 569 | 608 | 672 | 355 | 498 |
| 16 | 127 | 365 | 306 | 322 | 142 | 252 |
| 17 | 43 | 220 | 233 | 208 | 0 | 176 |
| 18 | 26 | 143 | 162 | 169 | 0 | 125 |
| 19 | 26 | 101 | 21 | 124 | 0 | 68 |
| 20 | 0 | 0 | 0 | 0 | 0 | 0 |
| 21 | 0 | 0 | 0 | 0 | 0 | 0 |
| 22 | 0 | 0 | 0 | 0 | 0 | 0 |
| Avg | 159 | 472 | 498 | 498 | 485 | |

| Time | Monday | Tuesday | Wednesday | Thursday | Friday | Avg '1175 |
|------|--------|---------|-----------|----------|--------|-----------|
| 8 | 7 | 19 | 24 | 20 | 23 | 19 |
| 9 | 11 | 28 | 30 | 33 | 34 | 27 |
| 10 | 11 | 33 | 35 | 33 | 31 | 29 |
| 11 | 12 | 23 | 26 | 22 | 23 | 21 |
| 12 | 2 | 30 | 23 | 27 | 25 | 21 |
| 13 | 11 | 30 | 32 | 35 | 21 | 26 |
| 14 | 11 | 27 | 37 | 38 | 22 | 27 |
| 15 | 12 | 28 | 28 | 33 | 15 | 23 |
| 16 | 6 | 20 | 15 | 16 | 6 | 13 |
| 17 | 2 | 12 | 11 | 11 | 0 | 9 |
| 18 | 1 | 7 | 8 | 8 | 0 | 6 |
| 19 | 1 | 5 | 1 | 6 | 0 | 3 |
| 20 | 0 | 0 | 0 | 0 | 0 | 0 |
| 21 | 0 | 0 | 0 | 0 | 0 | 0 |
| 22 | 0 | 0 | 0 | 0 | 0 | 0 |
| Avg | 7 | 22 | 23 | 24 | 22 | |

Notes: FC_SPACE_UTL_VW - Space Utilization by Program View

Removed columns ACAD_PROG, FC_PRGM_ENRL, SCHEDULED_HRS, FC_PRGM_RM_UTL

Removed activity that began after May 22, 2017

Removed activity that ended before May 22, 2017

Consolidated Sutherland campus buildings (BREALEY, WELLNESS & KTTC)

Course start time that was not on the hour was rounded down (e.g. 8:20 to 8:00)

Course end time that was not on the hour was rounded up (e.g. 8:20 to 9:00)

Top 10% indicated by red cells and text

Avg. '1175 column Top 10% indicated by yellow cells and text

Does not include courses lists in the 'Sched. of Class data missing' tab

Does not include Facilities one off room bookings

Campus Activity Charts Spring 2017 (1175) Week Two Snapshot

Frost

Student count

of classes

Frost

| Time | Monday | Tuesday | Wednesday | Thursday | Friday | Avg '1175 |
|------|--------|---------|-----------|----------|--------|-----------|
| 8 | 0 | 290 | 178 | 136 | 243 | 212 |
| 9 | 179 | 362 | 314 | 234 | 243 | 266 |
| 10 | 131 | 377 | 304 | 236 | 198 | 249 |
| 11 | 121 | 243 | 304 | 253 | 198 | 224 |
| 12 | 41 | 66 | 42 | 237 | 32 | 84 |
| 13 | 41 | 351 | 390 | 197 | 248 | 245 |
| 14 | 41 | 373 | 410 | 225 | 248 | 259 |
| 15 | 0 | 296 | 122 | 169 | 43 | 158 |
| 16 | 0 | 32 | 56 | 42 | 23 | 38 |
| 17 | 0 | 50 | 15 | 15 | 0 | 27 |
| 18 | 0 | 65 | 0 | 0 | 0 | 65 |
| 19 | 0 | 50 | 0 | 23 | 0 | 37 |
| 20 | 0 | 27 | 0 | 23 | 0 | 25 |
| 21 | 0 | 27 | 0 | 0 | 0 | 27 |
| 22 | 0 | 0 | 0 | 0 | 0 | 0 |
| Avg | 92 | 186 | 214 | 149 | 164 | |

| Time | Monday | Tuesday | Wednesday | Thursday | Friday | Avg '1175 |
|------|--------|---------|-----------|----------|--------|-----------|
| | | _ | | | | |
| 8 | 0 | 9 | 8 | 9 | 10 | 9 |
| 9 | 5 | 13 | 12 | 16 | 10 | 11 |
| 10 | 5 | 14 | 12 | 16 | 9 | 11 |
| 11 | 4 | 11 | 12 | 13 | 9 | 10 |
| 12 | 3 | 4 | 3 | 12 | 1 | 5 |
| 13 | 3 | 13 | 11 | 12 | 12 | 10 |
| 14 | 3 | 14 | 13 | 15 | 12 | 11 |
| 15 | 0 | 10 | 4 | 12 | 4 | 8 |
| 16 | 0 | 1 | 3 | 3 | 2 | 2 |
| 17 | 0 | 2 | 1 | 1 | 0 | 1 |
| 18 | 0 | 3 | 0 | 0 | 0 | 3 |
| 19 | 0 | 2 | 0 | 1 | 0 | 2 |
| 20 | 0 | 1 | 0 | 1 | 0 | 1 |
| 21 | 0 | 1 | 0 | 0 | 0 | 1 |
| 22 | 0 | 0 | 0 | 0 | 0 | 0 |
| Avg | 4 | 7 | 8 | 9 | 8 | |

Notes: FC_SPACE_UTL_VW - Space Utilization by Program View

Removed columns ACAD_PROG, FC_PRGM_ENRL, SCHEDULED_HRS, FC_PRGM_RM_UTL

Removed activity that began after May 22, 2017

Removed activity that ended before May 22, 2017

Consolidated Lindsay campus buildings (Frost, Heavy Equipment, Law & Arbour, Fieldhouse & Resource Drilling)

Course start time that was not on the hour was rounded down (e.g. 8:20 to 8:00)

Course end time that was not on the hour was rounded up (e.g. 8:20 to 9:00)

Top 10% indicated by red cells and text

Avg. '1175 column Top 10% indicated by yellow cells and text

Does not include courses lists in the 'Sched. of Class data missing' tab

Does not include Facilities one off room bookings

Campus Activity Charts Spring 2017 (1175) Week Two Snapshot

Cobourg

Student count

Cobourg

of classes

| Time | Monday | Tuesday | Wednesday | Thursday | Friday | Avg '1175 |
|------|--------|---------|-----------|----------|--------|-----------|
| 8 | 0 | 0 | 0 | 0 | 0 | 0 |
| 9 | 5 | 5 | 5 | 5 | 5 | 5 |
| 10 | 5 | 5 | 5 | 5 | 5 | 5 |
| 11 | 5 | 5 | 5 | 5 | 5 | 5 |
| 12 | 5 | 10 | 0 | 10 | 10 | 9 |
| 13 | 5 | 10 | 0 | 10 | 10 | 9 |
| 14 | 5 | 10 | 0 | 10 | 10 | 9 |
| 15 | 0 | 0 | 0 | 0 | 0 | 0 |
| 16 | 0 | 0 | 0 | 0 | 0 | 0 |
| 17 | 0 | 0 | 2 | 0 | 0 | 2 |
| 18 | 0 | 6 | 2 | 6 | 0 | 5 |
| 19 | 0 | 6 | 2 | 6 | 0 | 5 |
| 20 | 0 | 0 | 2 | 0 | 0 | 2 |
| 21 | 0 | 0 | 0 | 0 | 0 | 0 |
| 22 | 0 | 0 | 0 | 0 | 0 | 0 |
| Avg | 5 | 7 | 3 | 7 | 8 | |

| Time | Monday | Tuesday | Wednesday | Thursday | Friday | Avg '1175 |
|------|--------|---------|-----------|----------|--------|-----------|
| 8 | 0 | 0 | 0 | 0 | 0 | 0 |
| 9 | 10 | 10 | 10 | 10 | 10 | 10 |
| 10 | 10 | 10 | 10 | 10 | 10 | 10 |
| 11 | 10 | 10 | 10 | 10 | 10 | 10 |
| 12 | 12 | 19 | 9 | 19 | 19 | 16 |
| 13 | 12 | 19 | 0 | 19 | 19 | 17 |
| 14 | 12 | 19 | 0 | 19 | 19 | 17 |
| 15 | 0 | 0 | 0 | 0 | 0 | 0 |
| 16 | 0 | 0 | 0 | 0 | 0 | 0 |
| 17 | 0 | 0 | 0 | 0 | 0 | 0 |
| 18 | 0 | 2 | 0 | 2 | 0 | 2 |
| 19 | 0 | 2 | 0 | 2 | 0 | 2 |
| 20 | 0 | 0 | 0 | 0 | 0 | 0 |
| 21 | 0 | 0 | 0 | 0 | 0 | 0 |
| 22 | 0 | 0 | 0 | 0 | 0 | 0 |
| Avg | 11 | 11 | 10 | 11 | 15 | |

Notes: FC_SPACE_UTL_VW - Space Utilization by Program View

Removed columns ACAD_PROG, FC_PRGM_ENRL, SCHEDULED_HRS, FC_PRGM_RM_UTL

Removed activity that began after May 22, 2017

Removed activity that ended before May 22, 2017

Course start time that was not on the hour was rounded down (e.g. 8:20 to 8:00)

Course end time that was not on the hour was rounded up (e.g. 8:20 to 9:00)

Top 10% indicated by red cells and text

Avg. '1175 column Top 10% indicated by yellow cells and text

Does not include courses lists in the 'Sched. of Class data missing' tab

Does not include Facilities one off room bookings

Campus Activity Charts

Spring 2017 (1175) Week Two Snapshot

Haliburton

Student count

<u>Haliburton</u>

of classes

| Student count | | | | | | |
|---------------|--------|---------|-----------|----------|--------|-----------|
| Time | Monday | Tuesday | Wednesday | Thursday | Friday | Avg '1175 |
| 8 | 0 | 0 | 0 | 0 | 0 | 0 |
| 9 | 16 | 16 | 16 | 16 | 16 | 16 |
| 10 | 16 | 16 | 16 | 16 | 16 | 16 |
| 11 | 16 | 16 | 16 | 16 | 16 | 16 |
| 12 | 16 | 16 | 16 | 16 | 16 | 16 |
| 13 | 16 | 16 | 16 | 16 | 16 | 16 |
| 14 | 16 | 16 | 16 | 16 | 16 | 16 |
| 15 | 16 | 16 | 16 | 16 | 16 | 16 |
| 16 | 16 | 16 | 16 | 16 | 16 | 16 |
| 17 | 0 | 0 | 0 | 0 | 0 | 0 |
| 18 | 0 | 0 | 0 | 0 | 0 | 0 |
| 19 | 0 | 0 | 0 | 0 | 0 | 0 |
| 20 | 0 | 0 | 0 | 0 | 0 | 0 |
| 21 | 0 | 0 | 0 | 0 | 0 | 0 |
| 22 | 0 | 0 | 0 | 0 | 0 | 0 |
| Avg | 16 | 16 | 16 | 16 | 16 | |

| Time | Mondov | Tucaday | Wodpoodov | Thursday | Eridov | Ava 11175 |
|-------|--------|---------|-----------|----------|--------|-----------|
| illie | Monday | Tuesday | Wednesday | Thursday | Friday | Avg '1175 |
| 8 | 0 | 0 | 0 | 0 | 0 | 0 |
| 9 | 1 | 1 | 1 | 1 | 1 | 1 |
| 10 | 1 | 1 | 1 | 1 | 1 | 1 |
| 11 | 1 | 1 | 1 | 1 | 1 | 1 |
| 12 | 1 | 1 | 0 | 1 | 1 | 1 |
| 13 | 1 | 1 | 0 | 1 | 1 | 1 |
| 14 | 1 | 1 | 0 | 1 | 1 | 1 |
| 15 | 1 | 1 | 0 | 1 | 1 | 1 |
| 16 | 1 | 1 | 0 | 1 | 1 | 1 |
| 17 | 0 | 0 | 0 | 0 | 0 | 0 |
| 18 | 0 | 0 | 0 | 0 | 0 | 0 |
| 19 | 0 | 0 | 0 | 0 | 0 | 0 |
| 20 | 0 | 0 | 0 | 0 | 0 | 0 |
| 21 | 0 | 0 | 0 | 0 | 0 | 0 |
| 22 | 0 | 0 | 0 | 0 | 0 | 0 |
| Avg | 1 | 1 | 1 | 1 | 1 | |

Notes: FC_SPACE_UTL_VW - Space Utilization by Program View

Removed columns ACAD_PROG, FC_PRGM_ENRL, SCHEDULED_HRS, FC_PRGM_RM_UTL

Removed activity that began after May 22, 2017

Removed activity that ended before May 22, 2017

Course start time that was not on the hour was rounded down (e.g. 8:20 to 8:00)

Course end time that was not on the hour was rounded up (e.g. 8:20 to 9:00)

Top 10% indicated by red cells and text

Avg. '1175 column Top 10% indicated by yellow cells and text

Does not include courses lists in the 'Sched. of Class data missing' tab

Does not include Facilities one off room bookings

Campus Activity Charts Spring 2017 (1175) Week Two Snapshot

Off Off # of classes

Student count

| Time | Monday | Tuesday | Wednesday | Thursday | Friday | Avg '1175 |
|------|--------|---------|-----------|----------|--------|-----------|
| 8 | 41 | 72 | 68 | 0 | 0 | 60 |
| 9 | 50 | 72 | 68 | 0 | 0 | 63 |
| 10 | 50 | 72 | 129 | 0 | 81 | 83 |
| 11 | 41 | 72 | 129 | 35 | 81 | 72 |
| 12 | 41 | 72 | 129 | 21 | 0 | 66 |
| 13 | 41 | 72 | 68 | 0 | 0 | 60 |
| 14 | 41 | 72 | 68 | 0 | 0 | 60 |
| 15 | 41 | 72 | 68 | 0 | 39 | 55 |
| 16 | 41 | 72 | 68 | 0 | 39 | 55 |
| 17 | 41 | 72 | 68 | 0 | 0 | 60 |
| 18 | 0 | 0 | 0 | 0 | 0 | 0 |
| 19 | 0 | 0 | 0 | 0 | 0 | 0 |
| 20 | 0 | 0 | 0 | 0 | 0 | 0 |
| 21 | 0 | 0 | 0 | 0 | 0 | 0 |
| 22 | 0 | 0 | 0 | 0 | 0 | 0 |
| Avg | 43 | 72 | 86 | 28 | 60 | |

| # Of Classes | | | | | | |
|--------------|--------|---------|-----------|----------|--------|-----------|
| Time | Monday | Tuesday | Wednesday | Thursday | Friday | Avg '1175 |
| 8 | 2 | 2 | 2 | 0 | 0 | 2 |
| 9 | 3 | 2 | 2 | 0 | 0 | 2 |
| 10 | 3 | 2 | 3 | 0 | 3 | 3 |
| 11 | 2 | 2 | 3 | 2 | 3 | 2 |
| 12 | 2 | 2 | 0 | 1 | 0 | 2 |
| 13 | 2 | 2 | 0 | 0 | 0 | 2 |
| 14 | 2 | 2 | 0 | 0 | 0 | 2 |
| 15 | 2 | 2 | 0 | 0 | 1 | 2 |
| 16 | 2 | 2 | 0 | 0 | 1 | 2 |
| 17 | 2 | 2 | 0 | 0 | 0 | 2 |
| 18 | 0 | 0 | 0 | 0 | 0 | 0 |
| 19 | 0 | 0 | 0 | 0 | 0 | 0 |
| 20 | 0 | 0 | 0 | 0 | 0 | 0 |
| 21 | 0 | 0 | 0 | 0 | 0 | 0 |
| 22 | 0 | 0 | 0 | 0 | 0 | 0 |
| Avg | 2 | 2 | 3 | 2 | 2 | |

Notes: FC_SPACE_UTL_VW - Space Utilization by Program View

Removed columns ACAD_PROG, FC_PRGM_ENRL, SCHEDULED_HRS, FC_PRGM_RM_UTL

Removed activity that began after May 22, 2017

Removed activity that ended before May 22, 2017

Consolidated Off campus buildings (OFF, OCAD-T PRHC, PTBOMUSEUM, & NORWOOD)

Course start time that was not on the hour was rounded down (e.g. 8:20 to 8:00)

Course end time that was not on the hour was rounded up (e.g. 8:20 to 9:00)

Top 10% indicated by red cells and text

Avg. '1175 column Top 10% indicated by yellow cells and text

Does not include courses lists in the 'Sched. of Class data missing' tab

Does not include Facilities one off room bookings

Campus Activity Charts

Spring 2017 (1175) Week Two Snapshot

All Campuses

Student count

All Campuses

of classes

| | | | 141 1 1 | -, , | | A .1447E |
|------|--------|---------|-----------|----------|--------|-----------|
| Time | Monday | Tuesday | Wednesday | Thursday | Friday | Avg '1175 |
| 8 | 209 | 798 | 823 | 645 | 739 | 643 |
| 9 | 479 | 1075 | 1087 | 927 | 930 | 900 |
| 10 | 414 | 1261 | 1163 | 919 | 905 | 932 |
| 11 | 413 | 813 | 1014 | 838 | 780 | 772 |
| 12 | 144 | 786 | 723 | 907 | 588 | 630 |
| 13 | 364 | 1144 | 1221 | 929 | 827 | 897 |
| 14 | 356 | 1096 | 1322 | 1028 | 808 | 922 |
| 15 | 345 | 953 | 814 | 857 | 453 | 684 |
| 16 | 184 | 485 | 446 | 380 | 220 | 343 |
| 17 | 84 | 342 | 318 | 223 | 0 | 242 |
| 18 | 26 | 214 | 164 | 175 | 0 | 145 |
| 19 | 26 | 157 | 23 | 153 | 0 | 90 |
| 20 | 0 | 27 | 2 | 23 | 0 | 17 |
| 21 | 0 | 27 | 0 | 0 | 0 | 27 |
| 22 | 0 | 0 | 0 | 0 | 0 | 0 |
| Avg | 254 | 656 | 702 | 616 | 694 | |

| Time | Monday | Tuesday | Wednesday | Thursday | Friday | Avg '1175 |
|------|--------|---------|-----------|----------|--------|-----------|
| 8 | 9 | 30 | 34 | 29 | 33 | 27 |
| 9 | 30 | 54 | 55 | 60 | 55 | 51 |
| 10 | 30 | 60 | 61 | 60 | 54 | 53 |
| 11 | 29 | 47 | 52 | 48 | 46 | 44 |
| 12 | 20 | 56 | 35 | 60 | 46 | 43 |
| 13 | 29 | 65 | 43 | 67 | 53 | 51 |
| 14 | 29 | 63 | 50 | 73 | 54 | 54 |
| 15 | 15 | 41 | 32 | 46 | 21 | 31 |
| 16 | 9 | 24 | 18 | 20 | 10 | 16 |
| 17 | 4 | 16 | 12 | 12 | 0 | 11 |
| 18 | 1 | 12 | 8 | 10 | 0 | 8 |
| 19 | 1 | 9 | 1 | 9 | 0 | 5 |
| 20 | 0 | 1 | 0 | 1 | 0 | 1 |
| 21 | 0 | 1 | 0 | 0 | 0 | 1 |
| 22 | 0 | 0 | 0 | 0 | 0 | 0 |
| Avg | 17 | 34 | 33 | 38 | 41 | |

Notes: FC_SPACE_UTL_VW - Space Utilization by Program View

Removed columns ACAD_PROG, FC_PRGM_ENRL, SCHEDULED_HRS, FC_PRGM_RM_UTL

Removed activity that began after May 22, 2017

Removed activity that ended before May 22, 2017

Summation of all activity - Sutherland, Frost, Cobourg, Haliburton, Off campuses

Course start time that was not on the hour was rounded down (e.g. 8:20 to 8:00)

Course end time that was not on the hour was rounded up (e.g. 8:20 to 9:00)

Top 10% indicated by red cells and text

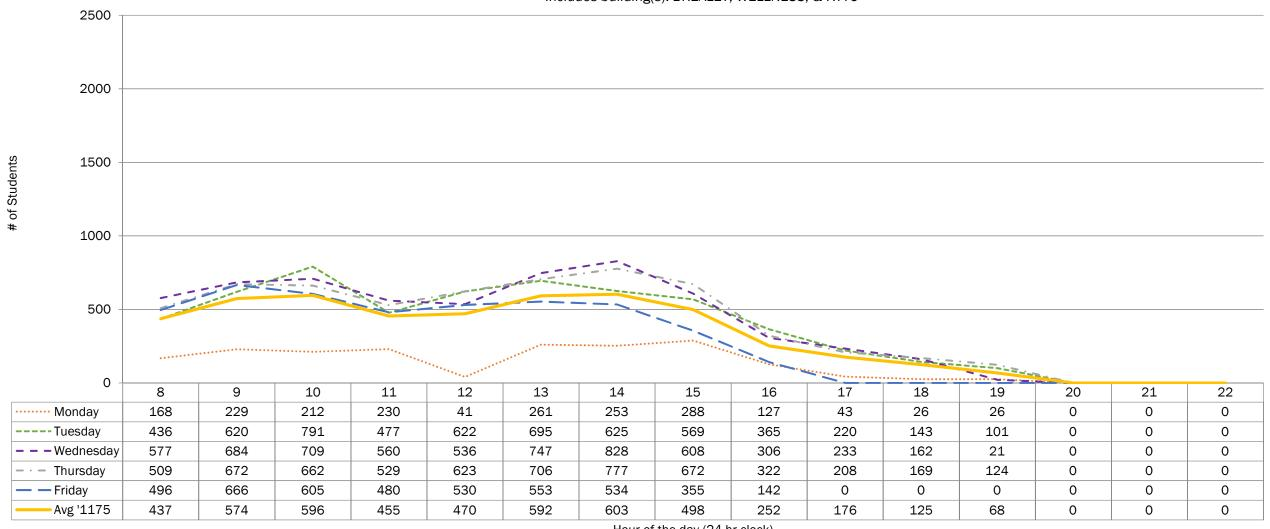
Avg. '1175 column Top 10% indicated by yellow cells and text

Does not include courses lists in the 'Sched. of Class data missing' tab

Does not include Facilities one off room bookings

Spring 2017 (1175) Student Activity - Sutherland Campus Week Two Snapshot

Includes building(s): BREALEY, WELLNESS, & KTTC

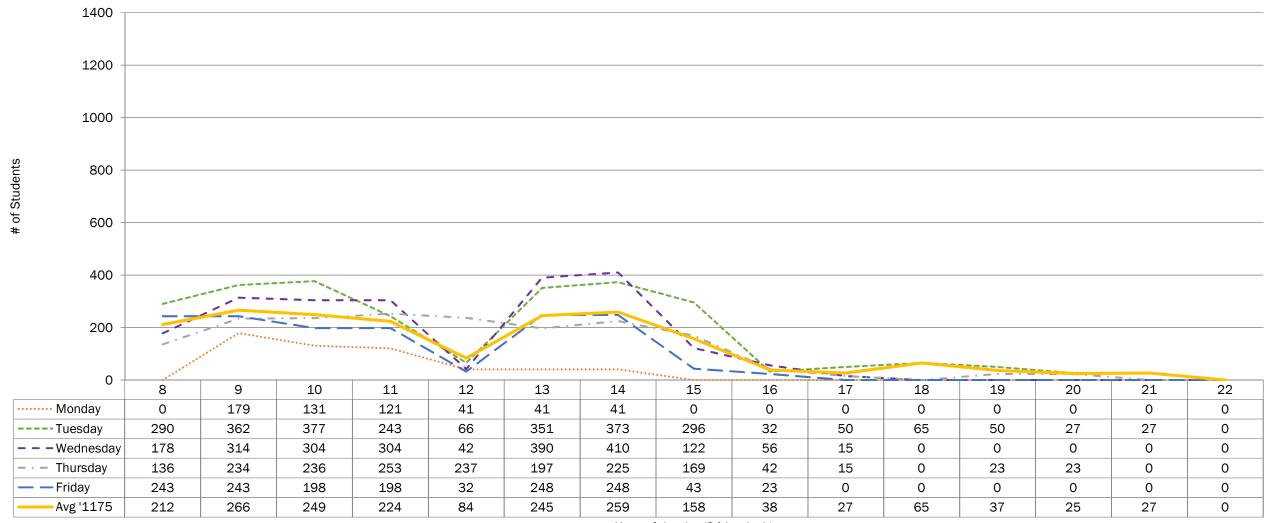


Hour of the day (24 hr clock)

······ Monday ----Tuesday - - - Wednesday - · - Thursday — — Friday -Avg '1175

Spring 2017 (1175) Student Activity - Frost Campus Week Two Snapshot

Includes building(s): FROST, HEAVY EQUIPMENT, LAW & ARBOUR, FIELDHOUSE, & RESOURCE DRILLING

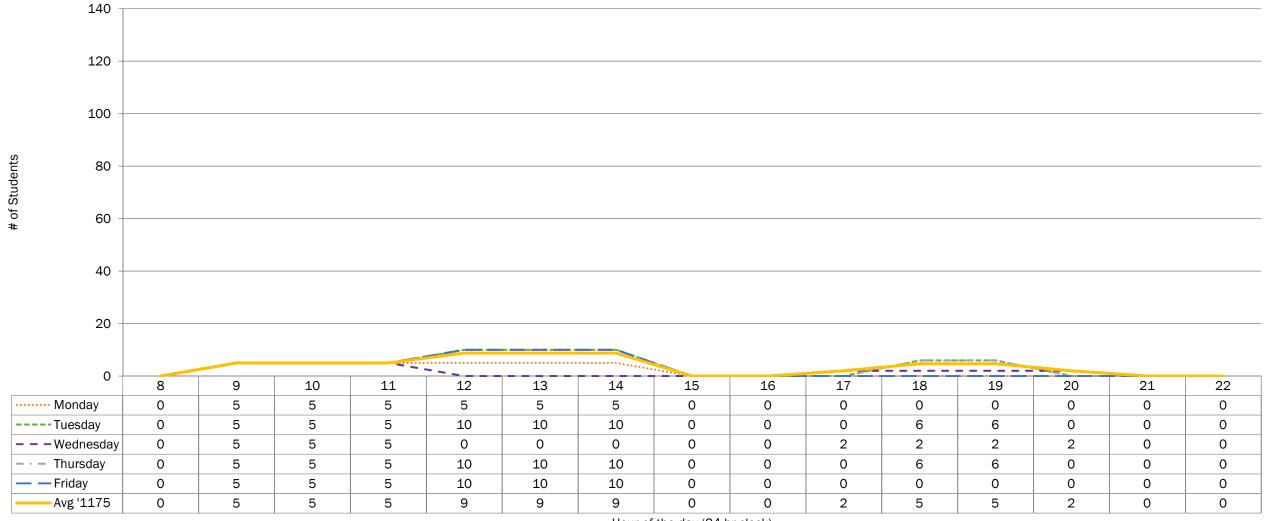


Hour of the dat (24 hr clock)

...... Monday ---- Tuesday - - - Wednesday - - - Thursday - - Friday --- Avg '1175

Spring 2017 (1175) Student Activity - Cobourg Campus Week Two Snapshot

Includes building(s): COBOURG

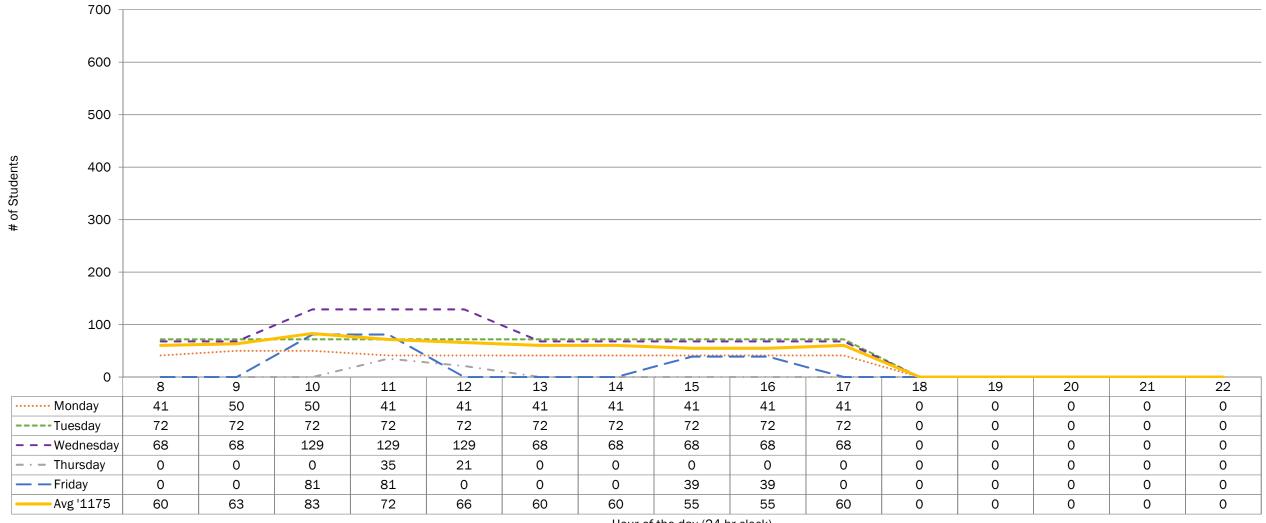


Hour of the day (24 hr clock)

...... Monday ---- Tuesday - - - Wednesday - - - Thursday - - Friday --- Avg '1175

Spring 2017 (1175) Student Activity - Off Campus Week Two Snapshot

Includes building(s): OFF, OCAD-T, PRHC, PTBOMUSEUM, & NORWOOD

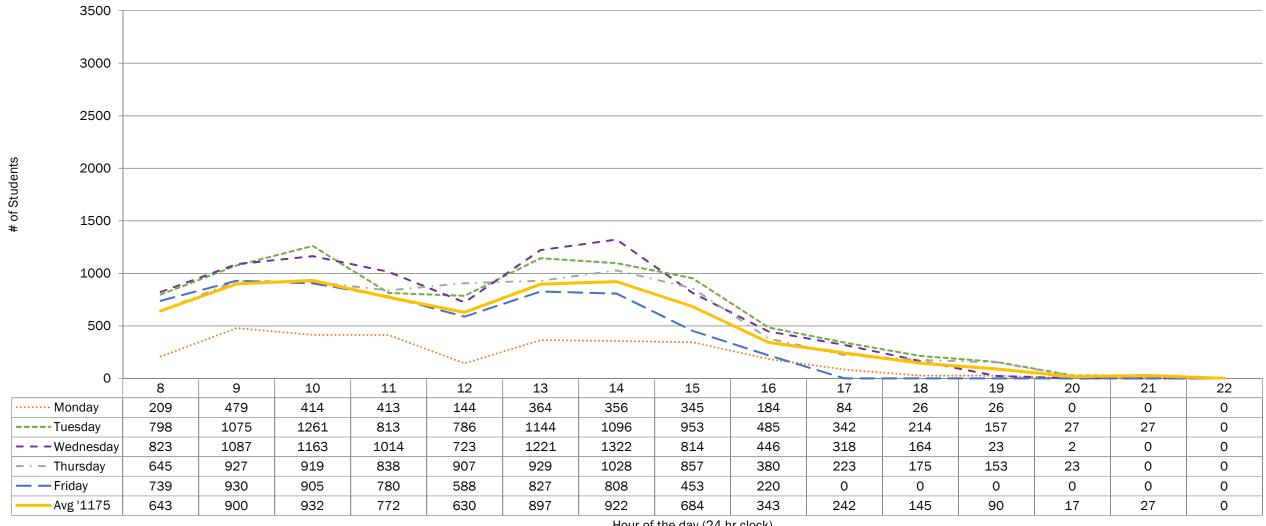


Hour of the day (24 hr clock)

- - - Wednesday- · - Thursday- · - Friday - Avg '1175 ······ Monday ---- Tuesday

Spring 2017 (1175) Student Activity - All Campuses Week Two Snapshot

SUTHERLAND, FROST, COBOURG, HALIBURTON, & OFF



Hour of the day (24 hr clock)

····· Monday ---- Tuesday - - - Wednesday- · - Thursday- · - Friday Avg '1175