SUTHERLAND

SUTHERLAND

#	of	classes
$-\pi$	U.	0103303

Otuu							# OF Classes						
Time	Monday	Tuesday	Wednesday	Thursday	Friday	Avg '1189	Time	Monday	Tuesday	Wednesday	Thursday	Friday	Avg '1189
8	1891	1514	1357	1687	1687	1627	8	62	53	54	62	55	57
9	1915	1693	1650	1750	1873	1776	9	63	62	68	68	65	65
10	1784	1656	1845	2073	2045	1881	10	60	62	65	71	68	65
11	1752	1613	1600	2020	1995	1796	11	58	61	57	69	67	62
12	1834	1891	1973	1961	2090	1950	12	62	61	73	68	73	67
13	1919	1978	2019	1924	1822	1932	13	72	67	71	68	62	68
14	1990	2189	2012	1979	1709	1976	14	62	70	75	73	56	67
15	245	2129	1875	1995	1715	1592	15	11	71	71	69	55	55
16	1620	1752	1690	1763	1282	1621	16	53	60	60	53	43	54
17	1416	1493	1545	1434	1104	1398	17	49	49	52	45	37	46
18	1351	1431	1287	1555	52	1135	18	47	50	41	47	2	37
19	1016	1169	761	1045	0	998	19	37	42	28	34	0	35
20	109	248	123	204	0	171	20	6	10	5	8	0	7
21	41	54	57	42	0	49	21	2	2	3	2	0	2
22	0	0	0	0	0	0	22	0	0	0	0	0	0
Avg	1349	1486	1414	1531	1579		Avg	46	51	52	53	53	

Notes: FC_SPACE_UTL_VW - Space Utilization by Program View

Removed columns ACAD_PROG, FC_PRGM_ENRL, SCHEDULED_HRS, FC_PRGM_RM_UTL

Removed activity that began after Septmeber 28, 2018

Removed activity that ended before Septmeber 22, 2018

Consolidated Sutherland campus buildings (BREALEY, WELLNESS & KTTC)

Course start time that was not on the hour was rounded down (e.g. 8:20 to 8:00)

Course end time that was not on the hour was rounded up (e.g. 8:20 to 9:00)

Top 10% indicated by red cells and text

Avg. '1189 column Top 10% indicated by yellow cells and text

Does not include courses lists in the 'Sched. of Class data missing' tab

Does not include Facilities one off room bookings

<u>Frost</u>

<u>Frost</u>

Student cou	unt
-------------	-----

#	of	classes
---	----	---------

Time	Monday	Tuesday	Wednesday	Thursday	Friday	Avg '1189		Time	Monday	Tuesday	Wednesday	Thursday	Friday	Avg '1189
8	440	623	655	641	465	565		8	16	17	21	22	20	19
9	683	766	960	832	659	780		9	26	32	37	32	30	31
10	938	820	1110	996	929	959		10	33	35	40	41	28	35
11	973	900	776	792	909	870		11	33	34	32	31	24	31
12	630	690	815	64	754	591		12	24	25	31	4	24	22
13	914	984	932	880	994	941		13	29	30	40	29	29	31
14	993	988	898	886	730	899		14	29	32	38	32	25	31
15	652	577	693	736	358	603	Γ	15	21	24	29	26	16	23
16	174	280	309	273	147	237		16	6	13	12	10	7	10
17	211	79	144	159	23	123		17	3	3	6	6	1	4
18	28	42	73	145	0	72		18	2	2	3	5	0	3
19	0	6	23	116	0	48		19	0	1	1	4	0	2
20	0	6	0	16	0	11		20	0	1	0	1	0	1
21	0	0	0	0	0	0		21	0	0	0	0	0	0
22	0	0	0	0	0	0		22	0	0	0	0	0	0
Avg	603	520	616	503	597		A	Avg	20	19	24	19	20	

Notes: FC_SPACE_UTL_VW - Space Utilization by Program View

Removed columns ACAD_PROG, FC_PRGM_ENRL, SCHEDULED_HRS, FC_PRGM_RM_UTL

Removed activity that began after Septmeber 28, 2018

Removed activity that ended before Septmeber 22, 2018

Consolidated Lindsay campus buildings (FROST, HEAVY EQUIPMENT, LAW & ARBOUR, FIELDHOUSE, RESOURCE DRILLING)

Course start time that was not on the hour was rounded down (e.g. 8:20 to 8:00)

Course end time that was not on the hour was rounded up (e.g. 8:20 to 9:00)

Top 10% indicated by red cells and text

Avg. '1189 column Top 10% indicated by yellow cells and text

Does not include courses lists in the 'Sched. of Class data missing' tab

Does not include Facilities one off room bookings

Cobourg

Cobourg

Stud	ent count						# of	classes					
Time	Monday	Tuesday	Wednesday	Thursday	Friday	Avg '1189	Time	Monday	Tuesday	Wednesday	Thursday	Friday	Avg '1189
8	0	0	0	14	0	14	8	0	0	0	1	0	1
9	4	16	23	27	4	15	9	9	10	11	11	9	10
10	16	16	23	27	4	17	10	10	10	11	11	9	10
11	16	16	17	27	4	16	11	10	10	10	11	9	10
12	16	13	4	4	4	8	12	10	10	1	9	9	8
13	8	13	21	4	4	10	13	11	10	0	9	9	10
14	8	26	21	4	4	13	14	11	11	0	9	9	10
15	4	13	4	0	0	7	15	2	1	0	0	0	2
16	0	0	0	0	0	0	16	0	0	0	0	0	0
17	0	0	2	3	0	3	17	0	0	0	2	0	2
18	0	0	13	3	0	8	18	0	0	0	2	0	2
19	0	0	13	3	0	8	19	0	0	0	2	0	2
20	0	0	11	0	0	11	20	0	0	0	0	0	0
21	0	0	0	0	0	0	21	0	0	0	0	0	0
22	0	0	0	0	0	0	22	0	0	0	0	0	0
Avg	10	16	14	12	4		Avg	9	9	8	7	9	

Notes: FC_SPACE_UTL_VW - Space Utilization by Program View

Removed columns ACAD_PROG, FC_PRGM_ENRL, SCHEDULED_HRS, FC_PRGM_RM_UTL

Removed activity that began after Septmeber 28, 2018

Removed activity that ended before Septmeber 22, 2018

Course start time that was not on the hour was rounded down (e.g. 8:20 to 8:00)

Course end time that was not on the hour was rounded up (e.g. 8:20 to 9:00)

Top 10% indicated by red cells and text

Avg. '1189 column Top 10% indicated by yellow cells and text

Does not include courses lists in the 'Sched. of Class data missing' tab

Does not include Facilities one off room bookings

Haliburton

Haliburton

Student count

of classes

8 0	Stut							# 01
9000001000000011000000120000001300000014000000150000001600000018000000190000002000000021000000	Time	Monday	Tuesday	Wednesday	Thursday	Friday	Avg '1189	Time
100000011000000120000000130000000140000000150000000160000000170000000180000000200000000210000000	8	0	0	0	0	0	0	8
110000012000000130000001400000015000000160000001700000018000000190000002000000021000000	9	0	0	0	0	0	0	9
12 0 0 0 0 0 13 0 0 0 0 0 0 14 0 0 0 0 0 0 15 0 0 0 0 0 0 16 0 0 0 0 0 0 18 0 0 0 0 0 0 19 0 0 0 0 0 0 21 0 0 0 0 0 0 22 0 0 0 0 0 0	10	0	0	0	0	0	0	10
13000001400000015000000160000001700000018000000190000002000000021000000	11	0	0	0	0	0	0	11
14 0 0 0 0 0 15 0 0 0 0 0 0 16 0 0 0 0 0 0 17 0 0 0 0 0 0 18 0 0 0 0 0 0 19 0 0 0 0 0 0 20 0 0 0 0 0 0 21 0 0 0 0 0 0	12	0	0	0	0	0	0	12
150000016000000170000001800000019000000200000002100000022000000	13	0	0	0	0	0	0	13
16 0 0 0 0 0 17 0 0 0 0 0 0 18 0 0 0 0 0 0 0 19 0 0 0 0 0 0 0 20 0 0 0 0 0 0 0 21 0 0 0 0 0 0 0	14	0	0	0	0	0	0	14
17000001800000019000000200000002100000022000000	15	0	0	0	0	0	0	15
18 0 0 0 0 0 19 0 0 0 0 0 0 20 0 0 0 0 0 0 21 0 0 0 0 0 0 22 0 0 0 0 0 0	16	0	0	0	0	0	0	16
19 0 0 0 0 0 20 0 0 0 0 0 0 21 0 0 0 0 0 0 22 0 0 0 0 0 0	17	0	0	0	0	0	0	17
20 0	18	0	0	0	0	0	0	18
21 0 0 0 0 0 22 0 0 0 0 0 0	19	0	0	0	0	0	0	19
2 2 0 0 0 0 0 0 0 0 0	20	0	0	0	0	0	0	20
	21	0	0	0	0	0	0	21
Avg	22	0	0	0	0	0	0	22
	Avg							Avg

Time	Monday	Tuesday	Wednesday	Thursday	Friday	Avg '1189
8	0	0	0	0	0	0
9	0	0	0	0	0	0
10	0	0	0	0	0	0
11	0	0	0	0	0	0
12	0	0	0	0	0	0
13	0	0	0	0	0	0
14	0	0	0	0	0	0
15	0	0	0	0	0	0
16	0	0	0	0	0	0
17	0	0	0	0	0	0
18	0	0	0	0	0	0
19	0	0	0	0	0	0
20	0	0	0	0	0	0
21	0	0	0	0	0	0
22	0	0	0	0	0	0
Avg						

Notes: FC_SPACE_UTL_VW - Space Utilization by Program View

Removed columns ACAD_PROG, FC_PRGM_ENRL, SCHEDULED_HRS, FC_PRGM_RM_UTL

Removed activity that began after Septmeber 28, 2018

Removed activity that ended before Septmeber 22, 2018

Course start time that was not on the hour was rounded down (e.g. 8:20 to 8:00)

Course end time that was not on the hour was rounded up (e.g. 8:20 to 9:00)

Top 10% indicated by red cells and text

Avg. '1189 column Top 10% indicated by yellow cells and text

Does not include courses lists in the 'Sched. of Class data missing' tab

Does not include Facilities one off room bookings

<u>Off</u>

Student count

<u>Off</u>

of classes

0.00	Chi Count												
Time	Monday	Tuesday	Wednesday	Thursday	Friday	Avg '1189	Time	Monday	Tuesday	Wednesday	Thursday	Friday	Avg '1189
8	111	269	248	131	145	181	8	7	8	9	7	8	8
9	117	269	248	131	145	182	9	7	8	9	7	8	8
10	147	299	266	187	175	215	10	8	9	9	9	9	9
11	136	307	236	172	170	204	11	4	7	4	6	7	6
12	112	285	236	146	161	188	12	4	6	0	5	6	5
13	106	268	214	131	179	180	13	4	5	0	4	7	5
14	111	304	214	146	193	194	14	3	7	0	5	8	6
15	111	304	214	168	204	200	15	3	7	0	6	8	6
16	126	268	214	177	232	203	16	4	5	0	6	9	6
17	94	263	214	155	167	179	17	3	5	0	5	6	5
18	60	28	0	77	0	55	18	1	1	0	2	0	1
19	60	28	0	77	0	55	19	1	1	0	2	0	1
20	0	0	0	0	0	0	20	0	0	0	0	0	0
21	0	0	0	0	0	0	21	0	0	0	0	0	0
22	0	0	0	0	0	0	22	0	0	0	0	0	0
Avg	108	241	230	142	177		Avg	4	6	8	5	8	

Notes: FC_SPACE_UTL_VW - Space Utilization by Program View

Removed columns ACAD_PROG, FC_PRGM_ENRL, SCHEDULED_HRS, FC_PRGM_RM_UTL

Removed activity that began after Septmeber 28, 2018

Removed activity that ended before Septmeber 22, 2018

Consolidated Off campus buildings (OFF, PTBOMUSEUM, & NORWOOD)

Course start time that was not on the hour was rounded down (e.g. 8:20 to 8:00)

Course end time that was not on the hour was rounded up (e.g. 8:20 to 9:00)

Top 10% indicated by red cells and text

Avg. '1189 column Top 10% indicated by yellow cells and text

Does not include courses lists in the 'Sched. of Class data missing' tab

Does not include Facilities one off room bookings

All Campuses

All Campuses # of classes

Student count

Stuc	ient count					
Time	Monday	Tuesday	Wednesday	Thursday	Friday	Avg '1189
8	2442	2406	2260	2473	2297	2376
9	2719	2744	2881	2740	2681	2753
10	2885	2791	3244	3283	3153	3071
11	2877	2836	2629	3011	3078	2886
12	2592	2879	3028	2175	3009	2737
13	2947	3243	3186	2939	2999	3063
14	3102	3507	3145	3015	2636	3081
15	1012	3023	2786	2899	2277	2399
16	1920	2300	2213	2213	1661	2061
17	1721	1835	1905	1751	1294	1701
18	1439	1501	1373	1780	52	1229
19	1076	1203	797	1241	0	1079
20	109	254	134	220	0	179
21	41	54	57	42	0	49
22	0	0	0	0	0	0

Time	Monday	Tuesday	Wednesday	Thursday	Friday	Avg '1189
8	85	78	84	92	83	84
9	105	112	125	118	112	114
10	111	116	125	132	114	120
11	105	112	103	117	107	109
12	100	102	105	86	112	101
13	116	112	111	110	107	111
14	105	120	113	119	98	111
15	37	103	100	101	79	84
16	63	78	72	69	59	68
17	55	57	58	58	44	54
18	50	53	44	56	2	41
19	38	44	29	42	0	38
20	6	11	5	9	0	8
21	2	2	3	2	0	2
22	0	0	0	0	0	0
Avg	70	79	77	79	83	

Notes: FC_SPACE_UTL_VW - Space Utilization by Program View

2184

Removed columns ACAD_PROG, FC_PRGM_ENRL, SCHEDULED_HRS, FC_PRGM_RM_UTL

2127

2285

Removed activity that began after Septmeber 28, 2018

Removed activity that ended before Septmeber 22, 2018

Summation of all activity (SUTHERLAND, FROST, COBOURG, HALIBURTON, OFF)

2117

Course start time that was not on the hour was rounded down (e.g. 8:20 to 8:00)

Course end time that was not on the hour was rounded up (e.g. 8:20 to 9:00)

Top 10% indicated by red cells and text

Avg. '1189 column Top 10% indicated by yellow cells and text

Does not include courses lists in the 'Sched. of Class data missing' tab

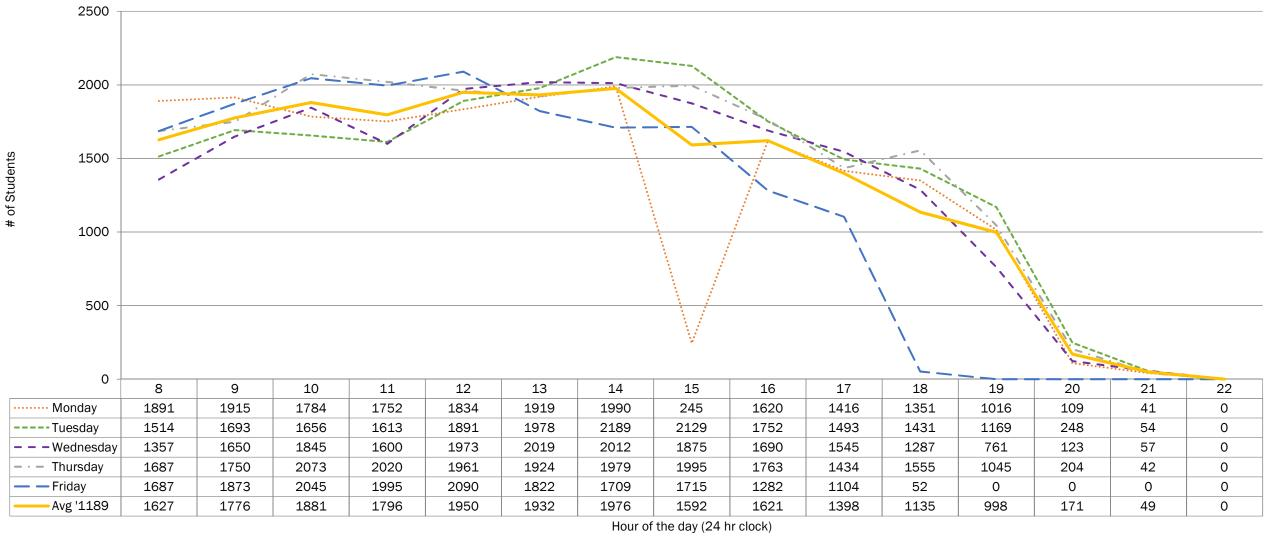
Does not include Facilities one off room bookings

Concurrent room bookings included (marginally inflates student count)

1920

Avg

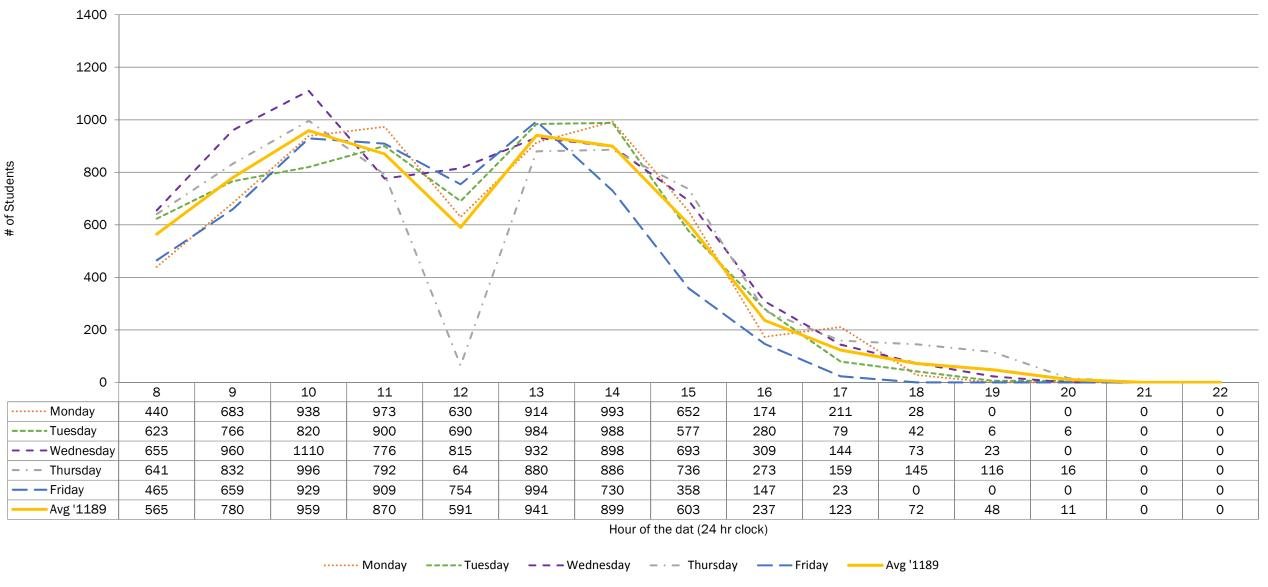
Fall 2018 (1189) Student Activity - Sutherland Campus Week Four Snapshot Includes building(s): BREALEY, WELLNESS, & KTTC



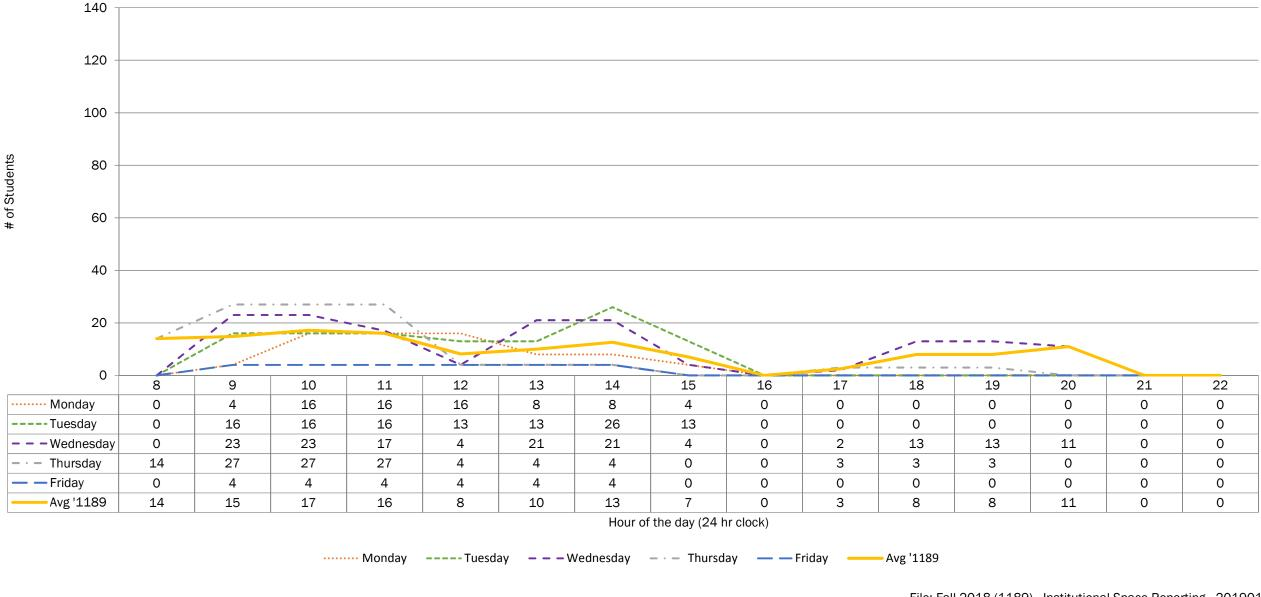
----- Monday ----- Tuesday --- Wednesday --- Thursday --- Friday ---- Avg '1189

File: Fall 2018 (1189) - Institutional Space Reporting - 20190122 Worksheet: Sutherland - 1189

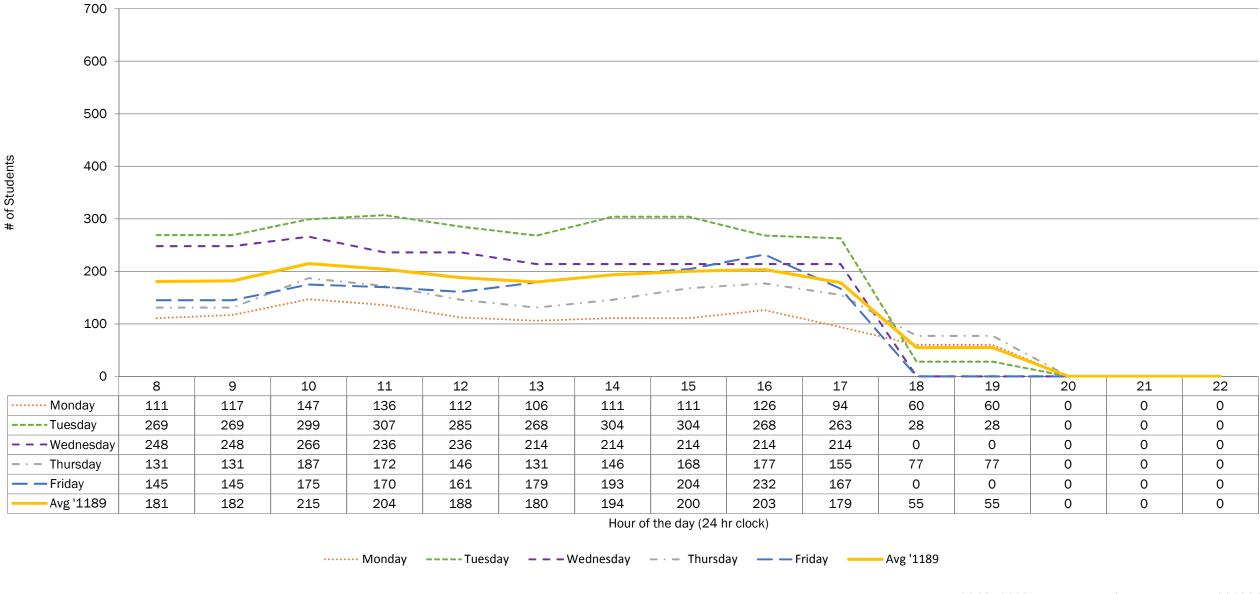
Fall 2018 (1189) Student Activity - Frost Campus Week Four Snapshot Includes building(s): FROST, HEAVY EQUIPMENT, LAW & ARBOUR, FIELDHOUSE, & RESOURCE DRILLING



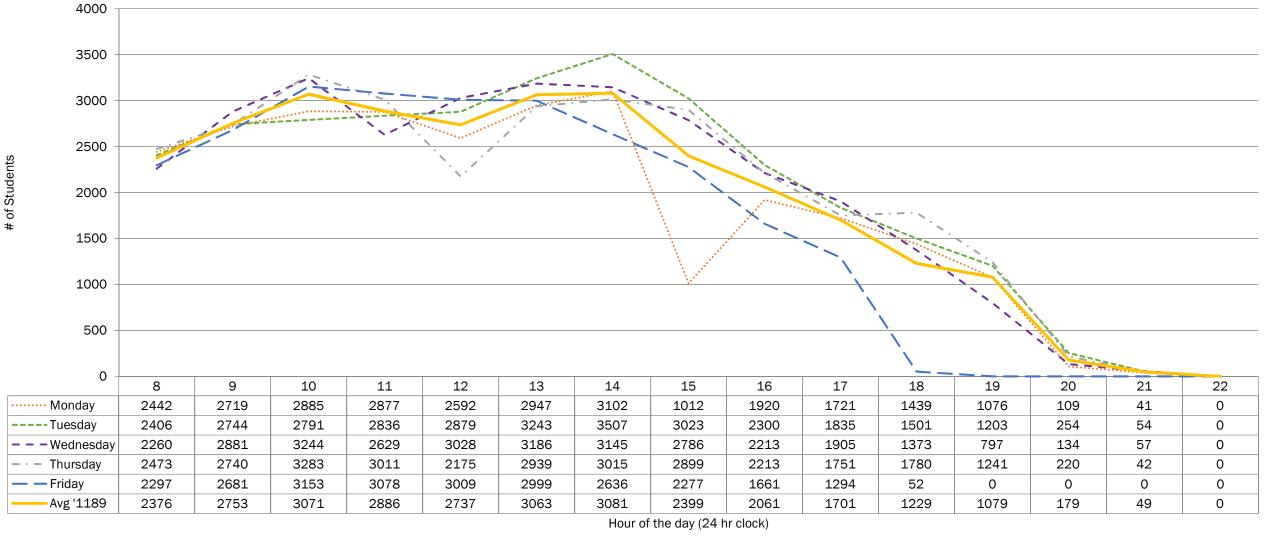
Fall 2018 (1189) Student Activity - Cobourg Campus Week Four Snapshot Includes building(s): COBOURG



Fall 2018 (1189) Student Activity - Off Campus Week Four Snapshot Includes building(s): OFF, PTBOMUSEUM, & NORWOOD



Fall 2018 (1189) Student Activity - All Campuses Week Four Snapshot SUTHERLAND, FROST, COBOURG, HALIBURTON, & OFF



------ Thursday ----- Tuesday ---- Wednesday ---- Thursday ------ Friday ------ Avg '1189