#### **SUTHERLAND**

## SUTHERLAND

Student count

#	of	classes
T	UI.	0103303

Otaa													
Time	Monday	Tuesday	Wednesday	Thursday	Friday	Avg '1201	Time	Monday	Tuesday	Wednesday	Thursday	Friday	Avg '1201
8	1439	1506	1655	1663	1695	1592	8	54	59	61	62	64	60
9	1431	1496	1647	1692	1699	1593	9	55	59	65	61	67	61
10	1708	1784	1795	1800	1835	1784	10	65	67	64	64	69	66
11	1711	1850	1706	1652	1697	1723	11	61	65	67	63	65	64
12	1699	1648	1756	1753	1939	1759	12	63	70	68	72	73	69
13	1673	1821	1756	2082	2145	1895	13	63	79	67	80	75	73
14	1532	1789	1733	2015	1946	1803	14	58	72	69	78	74	70
15	199	1758	1750	2082	1994	1557	15	9	71	70	77	71	60
16	1351	1527	1461	1940	1492	1554	16	53	62	60	68	54	59
17	1501	1487	1224	1834	1184	1446	17	58	61	55	68	38	56
18	1406	1248	900	1368	232	1031	18	54	54	41	61	4	43
19	1068	942	489	917	216	726	19	40	41	21	39	3	29
20	282	121	149	140	0	173	20	15	7	7	9	0	10
21	195	52	56	93	0	99	21	11	4	4	5	0	6
22	0	0	0	0	0	0	22	0	0	0	0	0	0
Avg	1228	1359	1291	1502	1506		Avg	47	55	51	58	55	

#### Notes: FC\_SPACE\_UTL\_VW - Space Utilization by Program View

Removed columns ACAD\_PROG, FC\_PRGM\_ENRL, SCHEDULED\_HRS, FC\_PRGM\_RM\_UTL

Removed activity that began after January 18, 2020

Removed activity that ended before January 17, 2020

Consolidated Sutherland campus buildings (BREALEY, WELLNESS, ST. JOSEPHS & KTTC)

Course start time that was not on the hour was rounded down (e.g. 8:20 to 8:00)

Course end time that was not on the hour was rounded up (e.g. 8:20 to 9:00)

Top 10% indicated by red cells and text

Avg '1201 column Top 10% indicated by yellow cells and text

Does not include courses lists in the 'Sched. of Class data missing' tab

Does not include Facilities one off room bookings

#### Frost

### <u>Frost</u>

Student count

#	of	cl	lasses
---	----	----	--------

Time	Monday	Tuesday	Wednesday	Thursday	Friday	Avg '1201	Time	Monday	Tuesday	Wednesday	Thursday	Friday	Avg '1201
8	375	513	469	589	794	548		3 7	17	17	21	26	18
9	658	873	777	843	800	790		27	40	38	42	40	37
10	778	834	1117	896	813	888	1	) 38	41	45	46	42	42
11	637	682	1014	798	731	772	1	L 35	39	45	42	40	40
12	830	672	746	59	684	598	1	2 35	37	38	12	32	31
13	867	772	785	779	795	800	1	3 40	40	45	41	40	41
14	926	705	958	1078	789	891	1	45	37	46	47	44	44
15	815	383	823	957	650	726	1	5 41	25	39	41	37	37
16	495	281	312	230	126	289	1	6 25	18	20	19	16	20
17	155	173	256	110	40	147	1	7 19	16	17	14	13	16
18	137	119	156	216	19	129	1	3 18	14	14	14	12	14
19	69	57	75	80	19	60	1	) 15	12	14	13	12	13
20	40	25	28	76	13	36	2	) 3	2	1	4	1	2
21	13	13	0	13	13	13	2	L 1	1	0	1	1	1
22	0	13	0	13	13	13	2	2 1	1	0	1	1	1
Avg	485	408	578	449	420		Avg	23	23	29	24	24	

#### Notes: FC\_SPACE\_UTL\_VW - Space Utilization by Program View

Removed columns ACAD\_PROG, FC\_PRGM\_ENRL, SCHEDULED\_HRS, FC\_PRGM\_RM\_UTL

Removed activity that began after January 18, 2020

Removed activity that ended before January 17, 2020

Consolidated Lindsay campus buildings (FROST, HEAVY EQUIPMENT, LAW & ARBOUR, FIELDHOUSE, RESOURCE DRILLING)

Course start time that was not on the hour was rounded down (e.g. 8:20 to 8:00)

Course end time that was not on the hour was rounded up (e.g. 8:20 to 9:00)

Top 10% indicated by red cells and text

Avg '1201 column Top 10% indicated by yellow cells and text

Does not include courses lists in the 'Sched. of Class data missing' tab

Does not include Facilities one off room bookings

### <u>Cobourg</u>

Student count

### <u>Cobourg</u>

# of classes

	one ooune												
Time	Monday	Tuesday	Wednesday	Thursday	Friday	Avg '1201	Time	Monday	Tuesday	Wednesday	Thursday	Friday	Avg '1201
8	0	0	0	0	0	0	8	0	0	0	0	0	0
9	7	3	1	1	1	3	9	10	10	10	9	9	10
10	7	9	1	1	1	4	10	10	11	10	9	9	10
11	7	9	1	1	1	4	11	10	11	9	9	9	10
12	7	7	7	1	1	5	12	9	9	0	8	8	9
13	1	1	9	1	1	3	13	10	8	0	8	8	9
14	1	7	9	1	1	4	14	10	9	0	8	8	9
15	0	6	2	0	0	4	15	0	1	0	0	0	1
16	0	0	0	0	0	0	16	0	0	0	0	0	0
17	0	0	0	2	0	2	17	0	0	0	2	0	2
18	0	0	0	2	0	2	18	0	0	0	2	0	2
19	0	0	0	2	0	2	19	0	0	0	2	0	2
20	0	0	0	0	0	0	20	0	0	0	0	0	0
21	0	0	0	0	0	0	21	0	0	0	0	0	0
22	0	0	0	0	0	0	22	0	0	0	0	0	0
Avg	5	6	4	1	1		Avg	10	8	10	6	9	

Notes: FC\_SPACE\_UTL\_VW - Space Utilization by Program View

Removed columns ACAD\_PROG, FC\_PRGM\_ENRL, SCHEDULED\_HRS, FC\_PRGM\_RM\_UTL

Removed activity that began after January 18, 2020

Removed activity that ended before January 17, 2020

Course start time that was not on the hour was rounded down (e.g. 8:20 to 8:00)

Course end time that was not on the hour was rounded up (e.g. 8:20 to 9:00)

Top 10% indicated by red cells and text

Avg '1201 column Top 10% indicated by yellow cells and text

Does not include courses lists in the 'Sched. of Class data missing' tab

Does not include Facilities one off room bookings

#### Haliburton

### Haliburton

Student count

#### # of classes

Stut						
Time	Monday	Tuesday	Wednesday	Thursday	Friday	Avg '1201
8	0	0	0	0	0	0
9	0	0	0	0	0	0
10	0	0	0	0	0	0
11	0	0	0	0	0	0
12	0	0	0	0	0	0
13	0	0	0	0	0	0
14	0	0	0	0	0	0
15	0	0	0	0	0	0
16	0	0	0	0	0	0
17	0	0	0	0	0	0
18	0	0	0	0	0	0
19	0	0	0	0	0	0
20	0	0	0	0	0	0
21	0	0	0	0	0	0
22	0	0	0	0	0	0
Avg						

Time	Monday	Tuesday	Wednesday	Thursday	Friday	Avg '1201
8	0	0	0	0	0	0
9	0	0	0	0	0	0
10	0	0	0	0	0	0
11	0	0	0	0	0	0
12	0	0	0	0	0	0
13	0	0	0	0	0	0
14	0	0	0	0	0	0
15	0	0	0	0	0	0
16	0	0	0	0	0	0
17	0	0	0	0	0	0
18	0	0	0	0	0	0
19	0	0	0	0	0	0
20	0	0	0	0	0	0
21	0	0	0	0	0	0
22	0	0	0	0	0	0
Avg						

Notes: FC\_SPACE\_UTL\_VW - Space Utilization by Program View

Removed columns ACAD\_PROG, FC\_PRGM\_ENRL, SCHEDULED\_HRS, FC\_PRGM\_RM\_UTL

Removed activity that began after January 18, 2020

Removed activity that ended before January 17, 2020

Course start time that was not on the hour was rounded down (e.g. 8:20 to 8:00)

Course end time that was not on the hour was rounded up (e.g. 8:20 to 9:00)

Top 10% indicated by red cells and text

Avg '1201 column Top 10% indicated by yellow cells and text

Does not include courses lists in the 'Sched. of Class data missing' tab

Does not include Facilities one off room bookings

### <u>Off</u>

#### Student count

## <u>Off</u>

#### # of classes

• • • • •	chi count												
Time	Monday	Tuesday	Wednesday	Thursday	Friday	Avg '1201	Time	Monday	Tuesday	Wednesday	Thursday	Friday	Avg '1201
8	80	190	128	116	200	143	5	4	6	3	6	9	6
9	161	213	245	153	272	209	Ş	7	7	7	7	11	8
10	119	228	286	292	369	259	10	5	7	9	11	14	9
11	193	189	270	233	238	225	11	. 6	6	9	10	11	8
12	136	262	209	167	184	192	12	5	9	0	8	9	8
13	130	256	240	195	168	198	13	5	8	0	9	8	8
14	136	248	242	124	184	187	14	5	8	0	6	9	7
15	161	309	316	150	238	235	15	6	10	0	7	11	9
16	136	231	225	150	149	178	16	5	7	0	7	7	7
17	63	170	128	118	99	116	17	3	5	0	6	5	5
18	57	151	88	87	21	81	18	2	4	0	4	1	3
19	57	151	88	87	21	81	19	2	4	0	4	1	3
20	0	0	0	0	0	0	20	0	0	0	0	0	0
21	0	0	0	0	0	0	21	. 0	0	0	0	0	0
22	0	0	0	0	0	0	22	0	0	0	0	0	0
Avg	119	217	205	156	179		Avg	5	7	7	7	8	

#### Notes: FC\_SPACE\_UTL\_VW - Space Utilization by Program View

Removed columns ACAD\_PROG, FC\_PRGM\_ENRL, SCHEDULED\_HRS, FC\_PRGM\_RM\_UTL

Removed activity that began after January 18, 2020

Removed activity that ended before January 17, 2020

Consolidated Off campus buildings (OFF, PTBOMUSEUM, VENTURE NORTH, HASTINGS & NORWOOD)

Course start time that was not on the hour was rounded down (e.g. 8:20 to 8:00)

Course end time that was not on the hour was rounded up (e.g. 8:20 to 9:00)

Top 10% indicated by red cells and text

Avg '1201 column Top 10% indicated by yellow cells and text

Does not include courses lists in the 'Sched. of Class data missing' tab

Does not include Facilities one off room bookings

#### All Campuses

### All Campuses

Student count

# of	classes
------	---------

Time	Monday	Tuesday	Wednesday	Thursday	Friday	Avg '1201	Time	Monday	Tuesday	Wednesday	Thursday	Friday	Avg '1201
8	1894	2209	2252	2368	2689	2282	8	65	82	81	89	99	83
9	2257	2585	2670	2689	2772	2595	9	99	116	120	119	127	116
10	2612	2855	3199	2989	3018	2935	10	118	126	128	130	134	127
11	2548	2730	2991	2684	2667	2724	11	112	121	130	124	125	122
12	2672	2589	2718	1980	2808	2553	12	112	125	106	100	122	113
13	2671	2850	2790	3057	3109	2895	13	118	135	112	138	131	127
14	2595	2749	2942	3218	2920	2885	14	118	126	115	139	135	127
15	1175	2456	2891	3189	2882	2519	15	56	107	109	125	119	103
16	1982	2039	1998	2320	1767	2021	16	83	87	80	94	77	84
17	1719	1830	1608	2064	1323	1709	17	80	82	72	90	56	76
18	1600	1518	1144	1673	272	1241	18	74	72	55	81	17	60
19	1194	1150	652	1086	256	868	19	57	57	35	58	16	45
20	322	146	177	216	13	175	20	18	9	8	13	1	10
21	208	65	56	106	13	90	21	12	5	4	6	1	6
22	0	13	0	13	13	13	22	1	1	0	1	1	1
Avg	1818	1852	2006	1977	1768		Avg	75	83	83	87	77	

#### Notes: FC\_SPACE\_UTL\_VW - Space Utilization by Program View

Removed columns ACAD\_PROG, FC\_PRGM\_ENRL, SCHEDULED\_HRS, FC\_PRGM\_RM\_UTL

Removed activity that began after January 18, 2020

Removed activity that ended before January 17, 2020

Summation of all activity (SUTHERLAND, FROST, COBOURG, HALIBURTON, OFF)

Course start time that was not on the hour was rounded down (e.g. 8:20 to 8:00)

Course end time that was not on the hour was rounded up (e.g. 8:20 to 9:00)

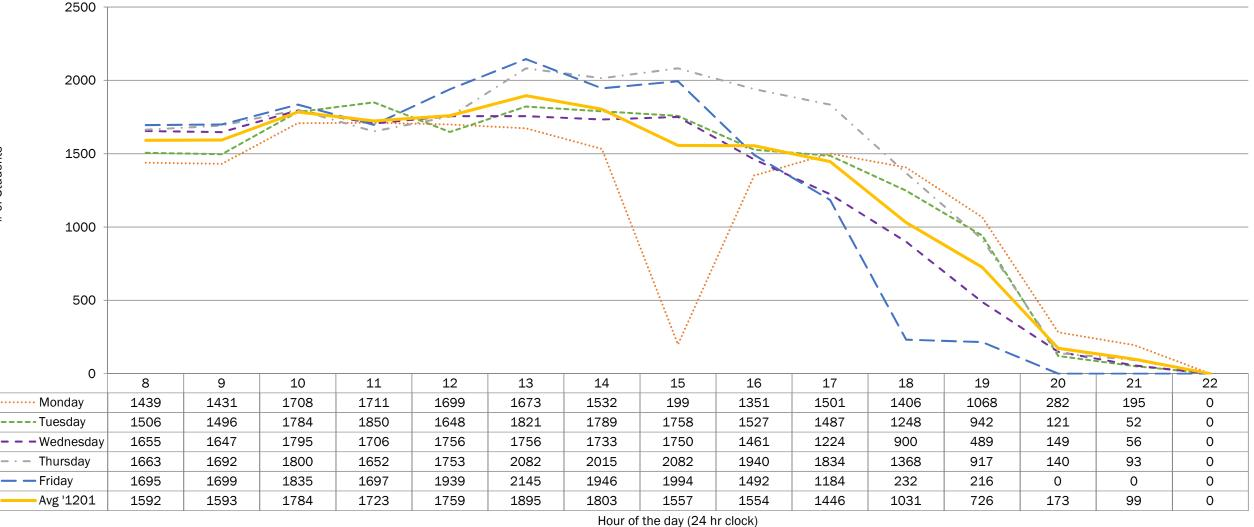
Top 10% indicated by red cells and text

Avg '1201 column Top 10% indicated by yellow cells and text

Does not include courses lists in the 'Sched. of Class data missing' tab

Does not include Facilities one off room bookings

# Winter 2020 (1201) Student Activity - Sutherland Campus Week Two Snapshot Includes building(s): BREALEY, WELLNESS, ST. JOSEPHS,& KTTC



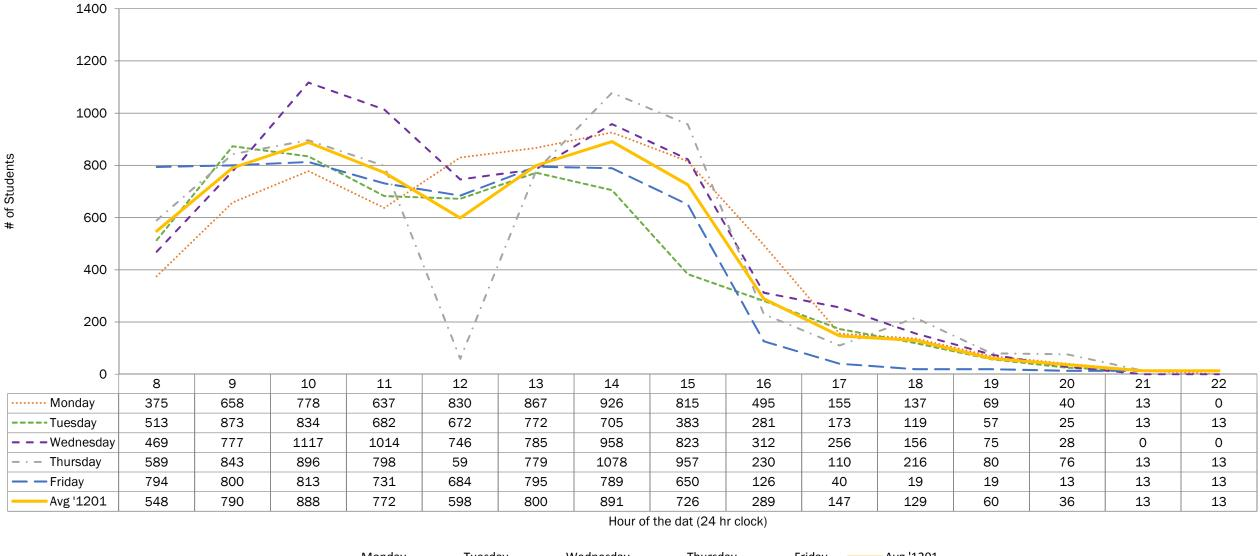
----- Monday ----- Tuesday ---- Wednesday ---- Thursday ---- Friday ----- Avg '1201

File: Winter 2020 (1201) - Institutional Space Reporting - 20200203 Worksheet: Sutherland - 1201

Academic Quality, Planning, and Partnerships

# of Students

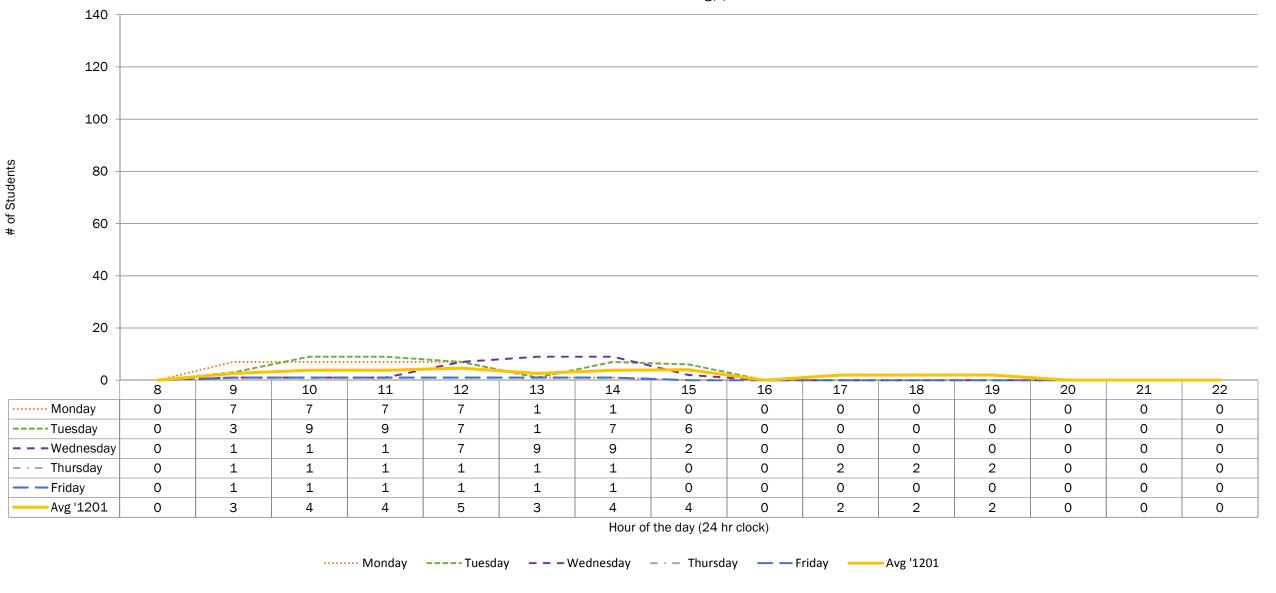
# Winter 2020 (1201) Student Activity - Frost Campus Week Two Snapshot Includes building(s): FROST, HEAVY EQUIPMENT, LAW & ARBOUR, FIELDHOUSE, & RESOURCE DRILLING



---Wednesday --- Thursday --- Friday Avg '1201 ······ Monday ---- Tuesday

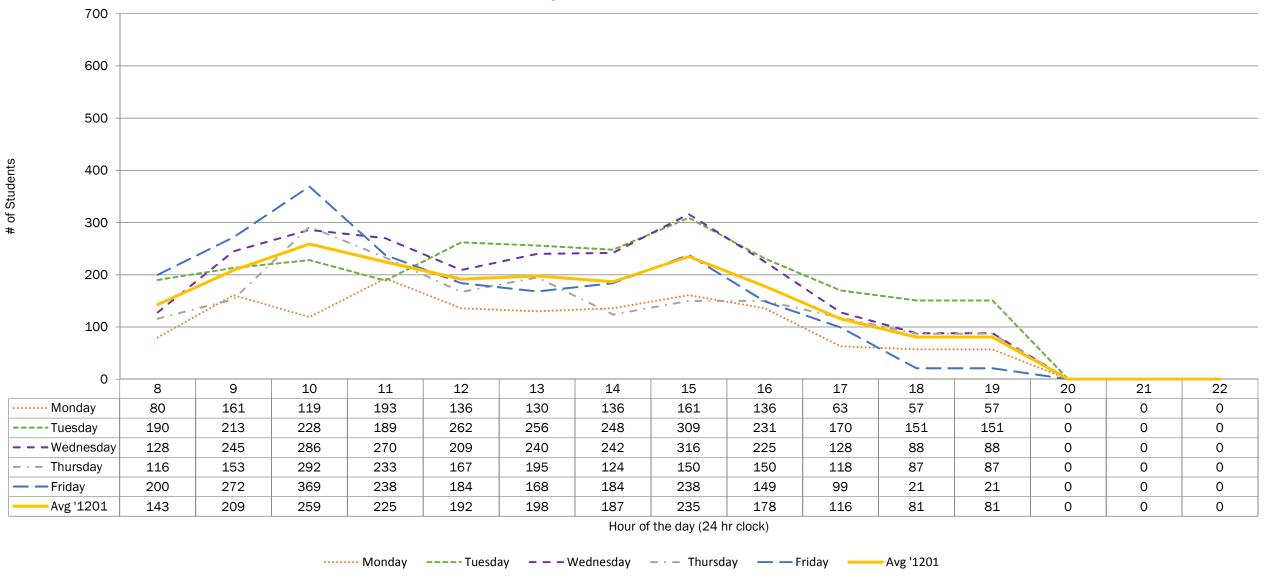
> File: Winter 2020 (1201) - Institutional Space Reporting - 20200203 Worksheet: Frost - 1201

# Winter 2020 (1201) Student Activity - Cobourg Campus Week Two Snapshot Includes building(s): COBOURG

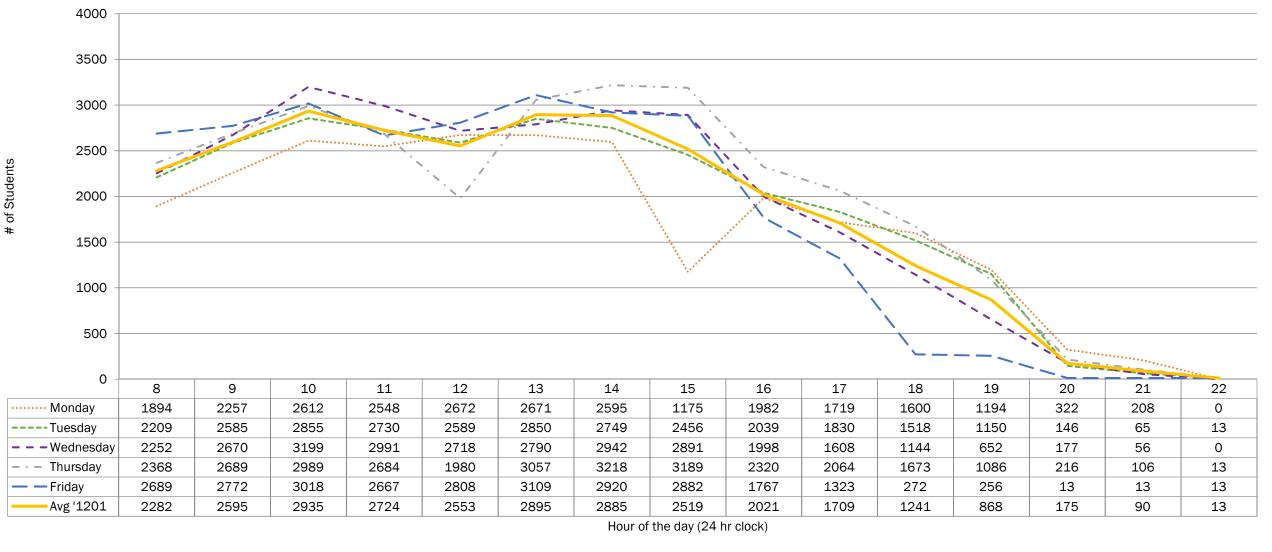


File: Winter 2020 (1201) - Institutional Space Reporting - 20200203 Worksheet: Cobourg - 1201

# Winter 2020 (1201) Student Activity - Off Campus Week Two Snapshot Includes building(s): OFF, PTBOMUSEUM, VENTURE NORTH, HASTINGS & NORWOOD



# Winter 2020 (1201) Student Activity - All Campuses Week Four Snapshot SUTHERLAND, FROST, COBOURG, HALIBURTON, & OFF



······· Monday ---- Tuesday - - - Wednesday - · - Thursday - - Friday - Avg '1201

Academic Quality, Planning, and Partnerships