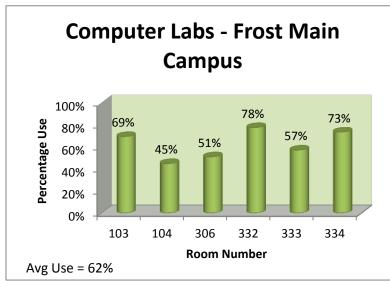
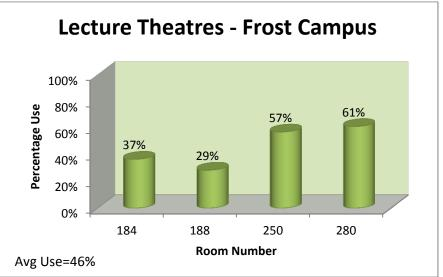
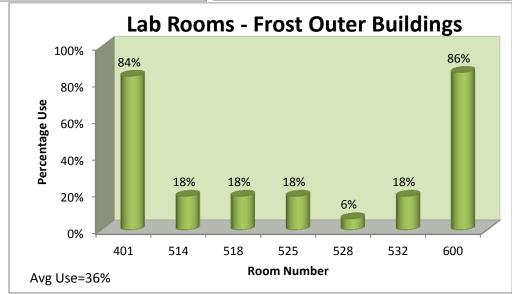


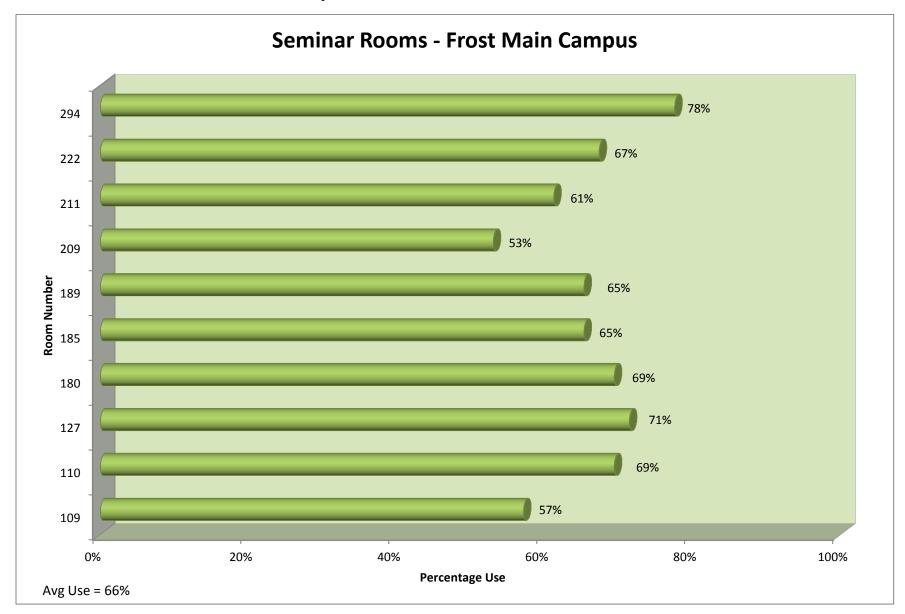
Hours scheduled outside the 08h00-18h00 window are not included (i.e. SDL,Part time Studies, One-Off Bookings) Rooms not graphed – Wellness Centre :Use 86%, BR 632, and 352B, 3605, 3606B, 3618A,Port 2B Data Source: EnCampus TPHi





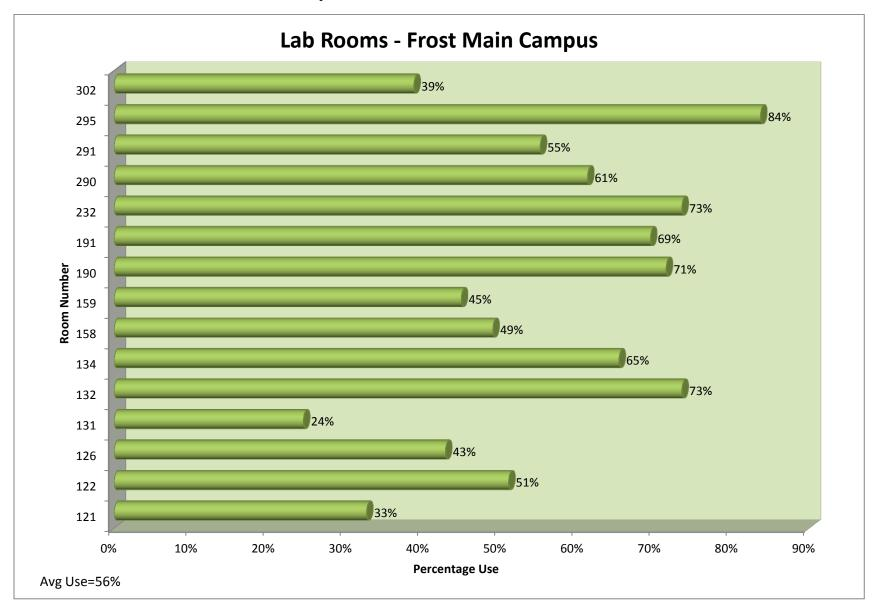


Hours scheduled outside the 08h00-18h00 window are not included (i.e. SDL,Part time Studies, One-Off Bookings) Rooms not graphed –Field House, FR531 and FR535 Use:0% Data Source: EnCampus TPHi



Hours scheduled outside the 08h00-18h00 window are not included (i.e. SDL,Part time Studies, One-Off Bookings) Rooms not graphed –Field House, FR531 and FR535 Use:0% Data Source: EnCampus TPHi

## Room Utilization Charts Fall 2013 – Frost Campus



Hours scheduled outside the 08h00-18h00 window are not included (i.e. SDL,Part time Studies, One-Off Bookings) Rooms not graphed –Field House, FR531 and FR535 Use:0% Data Source: EnCampus TPHi

## Room Utilization Charts Fall 2013 – Frost Campus

