Sutherland

Sutherland

of classes

Student count

Stuc	Student count								
Time	Monday	Tuesday	Wednesday	Thursday	Friday	Avg '1149			
8	1104	1369	1528	1263	1413	1335			
9	1758	1444	1632	1716	1844	1679			
10	1692	1968	1940	1919	1932	1890			
11	1689	1874	1766	1762	1691	1756			
12	1739	1644	1630	1616	1893	1704			
13	1856	1840	1741	1761	1810	1802			
14	1694	2014	1807	1863	1757	1827			
15	21	1851	1880	1793	1817	1472			
16	1339	1497	1445	1335	846	1292			
17	1073	1058	1028	1198	226	917			
18	570	582	302	545	26	405			
19	280	453	232	319	7	258			
20	99	228	160	55	0	136			
21	80	175	88	55	0	100			
22	0	0	0	0	0	0			

Time	Monday	Tuesday	Wednesday	Thursday	Friday	Avg '1149
8	30	52	51	44	50	45
9	57	57	62	61	64	60
10	57	65	63	69	67	64
11	55	66	56	57	57	58
12	56	54	56	53	55	55
13	59	63	61	59	61	61
14	53	67	61	66	58	61
15	1	67	64	64	49	49
16	44	55	44	53	26	44
17	41	40	32	47	10	34
18	25	30	14	20	2	18
19	12	24	12	15	1	13
20	4	9	7	4	0	6
21	3	7	3	4	0	4
22	0	0	0	0	0	0
Avg	36	47	42	44	42	

Notes: FC_SPACE_UTL_VW - Space Utilization by Program View

1286

1071

Avg

Removed columns ACAD_PROG, FC_PRGM_ENRL, SCHEDULED_HRS, FC_PRGM_RM_UTL

1229

1272

Removed activity that began after September 19, 2014

Removed activity that ended before September 19, 2014

Consolidated Sutherland campus buildings (Brealey, Wellness, & KTTC)

1227

Course start time that was not on the hour was rounded down (e.g. 8:20 to 8:00)

Course end time that was not on the hour was rounded up (e.g. 8:20 to 9:00)

Top 10% indicated by red cells and text

Avg. '1149 column Top 10% indicated by yellow cells and text

Does not include courses lists in the 'Sched. of Class data missing' tab

Does not include Facilities one off room bookings

<u>Frost</u>

<u>Frost</u>

Student	count
---------	-------

#	of	classes
---	----	---------

Time	Monday	Tuesday	Wednesday	Thursday	Friday	Avg '1149	Time	Monday	Tuesday	Wednesday	Thursday	Friday	Avg '1149
	-	Tuesuay	weunesuay	-	-		Time	-	-	-	-	-	
8	488	508	614	530	651	558	8	14	18	19	16	19	17
9	703	966	731	882	998	856	9	36	41	43	39	41	40
10	747	1167	942	1130	1064	1010	10	37	47	48	48	43	45
11	918	794	906	1033	614	853	11	38	40	43	45	33	40
12	622	802	753	48	886	622	12	19	25	24	2	24	19
13	854	826	1052	831	877	888	13	34	41	42	38	28	37
14	1007	883	1024	845	778	907	14	38	41	45	37	25	37
15	875	710	888	824	536	767	15	33	31	39	38	21	32
16	446	354	618	554	124	419	16	15	12	16	21	7	14
17	155	183	239	340	0	229	17	7	16	8	11	0	11
18	47	35	121	122	0	81	18	2	10	6	4	0	6
19	0	19	13	11	0	14	19	0	1	3	1	0	2
20	0	19	0	0	0	19	20	0	1	0	0	0	1
21	0	19	0	0	0	19	21	0	1	0	0	0	1
22	0	0	0	0	0	0	22	0	0	0	0	0	0
Avg	624	520	658	596	725		Avg	25	23	28	25	27	

Notes: FC_SPACE_UTL_VW - Space Utilization by Program View

Removed columns ACAD_PROG, FC_PRGM_ENRL, SCHEDULED_HRS, FC_PRGM_RM_UTL

Removed activity that began after September 19, 2014

Removed activity that ended before September 19, 2014

Consolidated Lindsay campus buildings (Frost, Heavy Equipment, Law & Arbour, Fieldhouse & Resource Drilling)

Course start time that was not on the hour was rounded down (e.g. 8:20 to 8:00)

Course end time that was not on the hour was rounded up (e.g. 8:20 to 9:00)

Top 10% indicated by red cells and text

Avg. '1149 column Top 10% indicated by yellow cells and text

Does not include courses lists in the 'Sched. of Class data missing' tab

Does not include Facilities one off room bookings

<u>Cobourg</u>

<u>Cobourg</u>

Student count

# of	classes
------	---------

• • • • •														
Time	Monday	Tuesday	Wednesday	Thursday	Friday	Avg '1149		Time	Monday	Tuesday	Wednesday	Thursday	Friday	
8	0	0	0	0	0	0		8	0	0	0	0		
9	124	124	90	116	83	107		9	12	12	12	12		
10	124	126	90	116	83	108		10	12	12	12	12	:	
11	96	68	133	92	83	94		11	11	10	13	11	:	
12	45	96	71	68	22	60		12	4	11	9	10		
13	33	96	71	124	20	69		13	4	11	0	12		
14	33	97	30	124	20	61		14	4	11	0	12		
15	23	36	22	7	20	22		15	2	2	0	1		
16	7	7	7	7	20	10		16	1	1	0	1		
17	0	0	13	0	0	13		17	0	0	0	0		
18	0	16	13	16	0	15		18	0	2	0	2		
19	0	16	13	16	0	15		19	0	2	0	2		
20	0	0	13	0	0	13		20	0	0	0	0		
21	0	0	0	0	0	0		21	0	0	0	0		
22	0	0	0	0	0	0		22	0	0	0	0		
Avg	61	68	47	69	44		[Avg	6	7	12	8		

Notes: FC_SPACE_UTL_VW - Space Utilization by Program View

Removed columns ACAD_PROG, FC_PRGM_ENRL, SCHEDULED_HRS, FC_PRGM_RM_UTL

Removed activity that began after September 19, 2014

Removed activity that ended before September 19, 2014

Course start time that was not on the hour was rounded down (e.g. 8:20 to 8:00)

Course end time that was not on the hour was rounded up (e.g. 8:20 to 9:00)

Top 10% indicated by red cells and text

Avg. '1149 column Top 10% indicated by yellow cells and text

Does not include courses lists in the 'Sched. of Class data missing' tab

Does not include Facilities one off room bookings

Concurrent room bookings included (marginally inflates student count)

Avg '1149

0

12

12

11

7 7

7 2

1

0

2

2

0

0

0

0

11

11

11

2

2 2

2 2

0

0

0

0

0

0

5

Haliburton

Avg

Student count

Haliburton

of classes

Stuc	ident count							
Time	Monday	Tuesday	Wednesday	Thursday	Friday	Avg '1149	Time	Mond
8	0	0	0	0	0	0	8	
9	0	0	0	0	0	0	9	
10	0	0	0	0	0	0	10	
11	0	0	0	0	0	0	11	
12	0	0	0	0	0	0	12	
13	0	0	0	0	0	0	13	
14	0	0	0	0	0	0	14	
15	0	0	0	0	0	0	15	
16	0	0	0	0	0	0	16	
17	0	0	0	0	0	0	17	
18	0	0	0	0	0	0	18	
19	0	0	0	0	0	0	19	
20	0	0	0	0	0	0	20	
21	0	0	0	0	0	0	21	
22	0	0	0	0	0	0	22	
-								

Time	Monday	Tuesday	Wednesday	Thursday	Friday	Avg '1149
8	0	0	0	0	0	0
9	0	0	0	0	0	0
10	0	0	0	0	0	0
11	0	0	0	0	0	0
12	0	0	0	0	0	0
13	0	0	0	0	0	0
14	0	0	0	0	0	0
15	0	0	0	0	0	0
16	0	0	0	0	0	0
17	0	0	0	0	0	0
18	0	0	0	0	0	0
19	0	0	0	0	0	0
20	0	0	0	0	0	0
21	0	0	0	0	0	0
22	0	0	0	0	0	0
Avg						

Notes: FC_SPACE_UTL_VW - Space Utilization by Program View

Removed columns ACAD_PROG, FC_PRGM_ENRL, SCHEDULED_HRS, FC_PRGM_RM_UTL

Removed activity that began after September 19, 2014

Removed activity that ended before September 19, 2014

Course start time that was not on the hour was rounded down (e.g. 8:20 to 8:00)

Course end time that was not on the hour was rounded up (e.g. 8:20 to 9:00)

Top 10% indicated by red cells and text

Avg. '1149 column Top 10% indicated by yellow cells and text

Does not include courses lists in the 'Sched. of Class data missing' tab

Does not include Facilities one off room bookings

<u>Off</u>

Student	count
---------	-------

<u>Off</u>

of classes

Otuu	ent count						" 01	classes					
Time	Monday	Tuesday	Wednesday	Thursday	Friday	Avg '1149	Time	Monday	Tuesday	Wednesday	Thursday	Friday	Avg '1149
8	193	363	285	164	211	243	8	7	8	7	6	8	7
9	215	438	348	239	257	299	9	8	11	10	9	10	10
10	179	466	313	267	256	296	10	6	14	8	12	11	10
11	197	421	299	228	256	280	11	7	13	8	11	11	10
12	174	383	263	213	225	252	12	6	10	0	10	9	9
13	217	363	279	193	245	259	13	8	7	0	7	10	8
14	217	390	279	193	245	265	14	8	8	0	7	10	8
15	173	320	250	118	220	216	15	6	6	0	4	9	6
16	139	332	260	140	192	213	16	4	7	0	5	7	6
17	139	263	234	118	192	189	17	4	6	0	4	7	5
18	147	0	0	72	0	110	18	4	0	0	2	0	3
19	124	0	0	72	0	98	19	3	0	0	2	0	3
20	0	0	0	0	0	0	20	0	0	0	0	0	0
21	0	0	0	0	0	0	21	0	0	0	0	0	0
22	0	0	0	0	0	0	22	0	0	0	0	0	0
Avg	176	374	281	168	230		Avg	6	9	8	7	9	

Notes: FC_SPACE_UTL_VW - Space Utilization by Program View

Removed columns ACAD_PROG, FC_PRGM_ENRL, SCHEDULED_HRS, FC_PRGM_RM_UTL

Removed activity that began after September 19, 2014

Removed activity that ended before September 19, 2014

Consolidated Off campus buildings (Off, PRHC, PTBO Museum)

Course start time that was not on the hour was rounded down (e.g. 8:20 to 8:00)

Course end time that was not on the hour was rounded up (e.g. 8:20 to 9:00)

Top 10% indicated by red cells and text

Avg. '1149 column Top 10% indicated by yellow cells and text

Does not include courses lists in the 'Sched. of Class data missing' tab

Does not include Facilities one off room bookings

All campuses

All campuses # of classes

Student count	Stud	dent	count	t
---------------	------	------	-------	---

Student count								
Time	Monday	Tuesday	Wednesday	Thursday	Friday	Avg '1149		
8	1785	2240	2427	1957	2275	2137		
9	2800	2972	2801	2953	3182	2942		
10	2742	3727	3285	3432	3335	3304		
11	2900	3157	3104	3115	2644	2984		
12	2580	2925	2717	1945	3026	2639		
13	2960	3125	3143	2909	2952	3018		
14	2951	3384	3140	3025	2800	3060		
15	1092	2917	3040	2742	2593	2477		
16	1931	2190	2330	2036	1182	1934		
17	1367	1504	1514	1656	418	1292		
18	764	633	436	755	26	523		
19	404	488	258	418	7	315		
20	99	247	173	55	0	144		
21	80	194	88	55	0	104		
22	0	0	0	0	0	0		

2033

Time	Monday	Tuesday	Wednesday	Thursday	Friday	Avg '1159
8	51	78	77	66	77	70
9	113	121	127	121	126	122
10	112	138	131	141	132	131
11	111	129	120	124	112	119
12	85	100	89	75	90	88
13	105	122	103	116	101	109
14	103	127	106	122	95	111
15	42	106	103	107	81	88
16	64	75	60	80	42	64
17	52	62	40	62	17	47
18	31	42	20	28	2	25
19	15	27	15	20	1	16
20	4	10	7	4	0	6
21	3	8	3	4	0	5
22	0	0	0	0	0	0
Avg	64	82	72	76	73	

Notes: FC_SPACE_UTL_VW - Space Utilization by Program View

2122

1747

Avg

Removed columns ACAD_PROG, FC_PRGM_ENRL, SCHEDULED_HRS, FC_PRGM_RM_UTL

1932

2037

Removed activity that began after September 19, 2014

Removed activity that ended before September 19, 2014

Summation of all activity - Sutherland, Frost, Cobourg, Haliburton, Off campuses

Course start time that was not on the hour was rounded down (e.g. 8:20 to 8:00)

Course end time that was not on the hour was rounded up (e.g. 8:20 to 9:00)

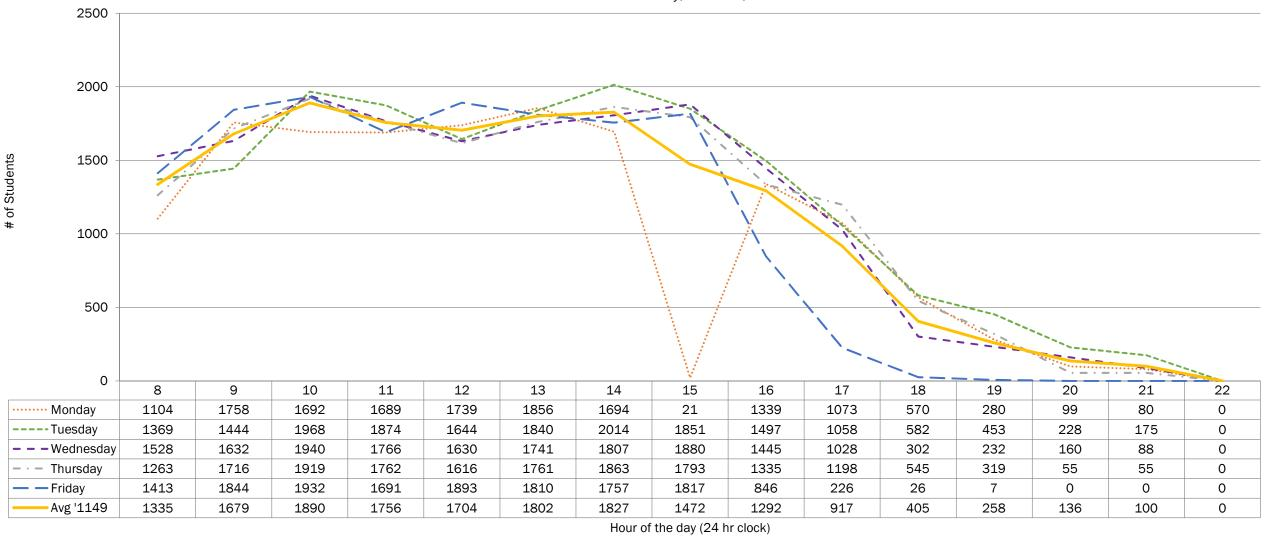
Top 10% indicated by red cells and text

Avg. '1149 column Top 10% indicated by yellow cells and text

Does not include courses lists in the 'Sched. of Class data missing' tab

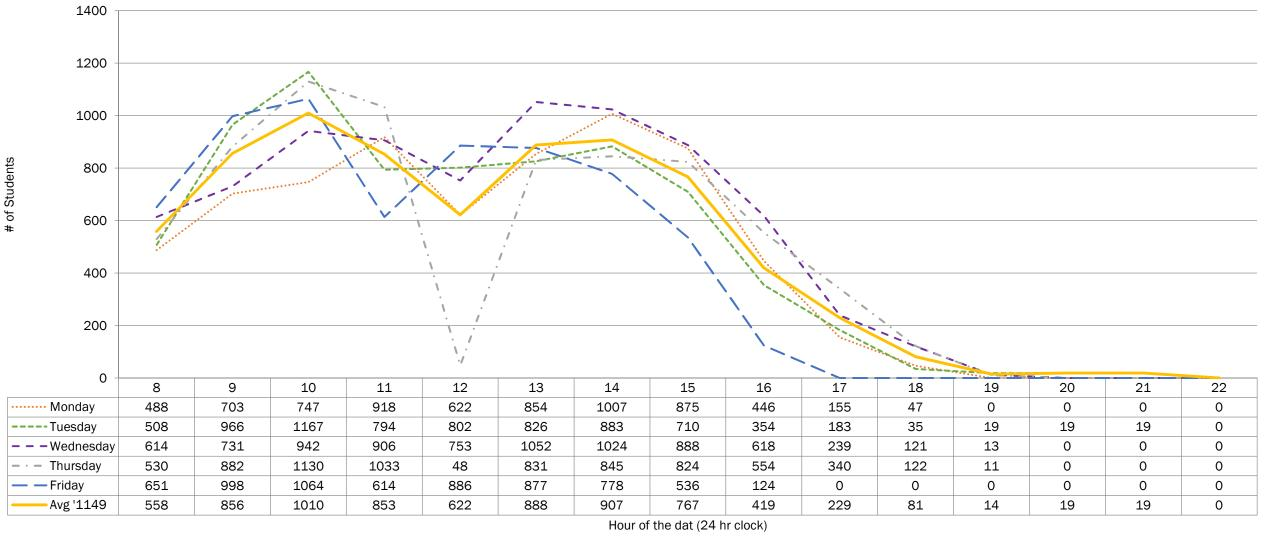
Does not include Facilities one off room bookings

Fall 2014 (1149) Student Activity - Sutherland Campus Week Two Snapshot Includes Brealey, Wellness, & KTTC



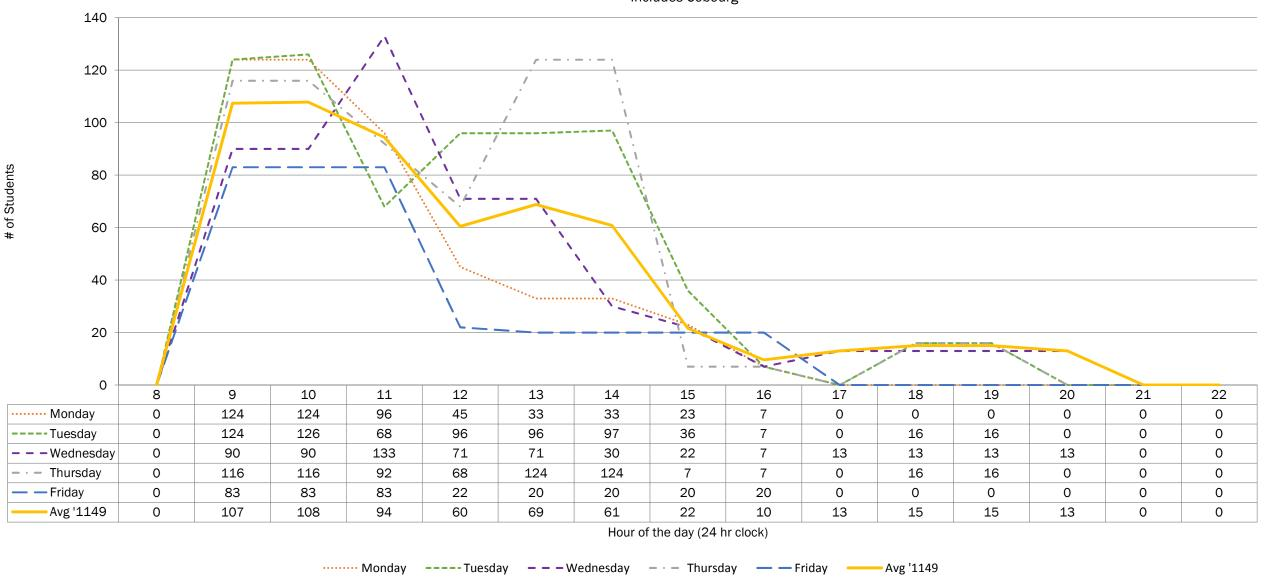
------ Tuesday ----- Tuesday ---- Wednesday ---- Thursday ------ Friday ------- Avg '1149

Fall 2014 (1149) Student Activity - Frost Campus Week Two Snapshot Includes Frost, Heavy Equipment, Law & Arbour, Fieldhouse, & Resource Drilling

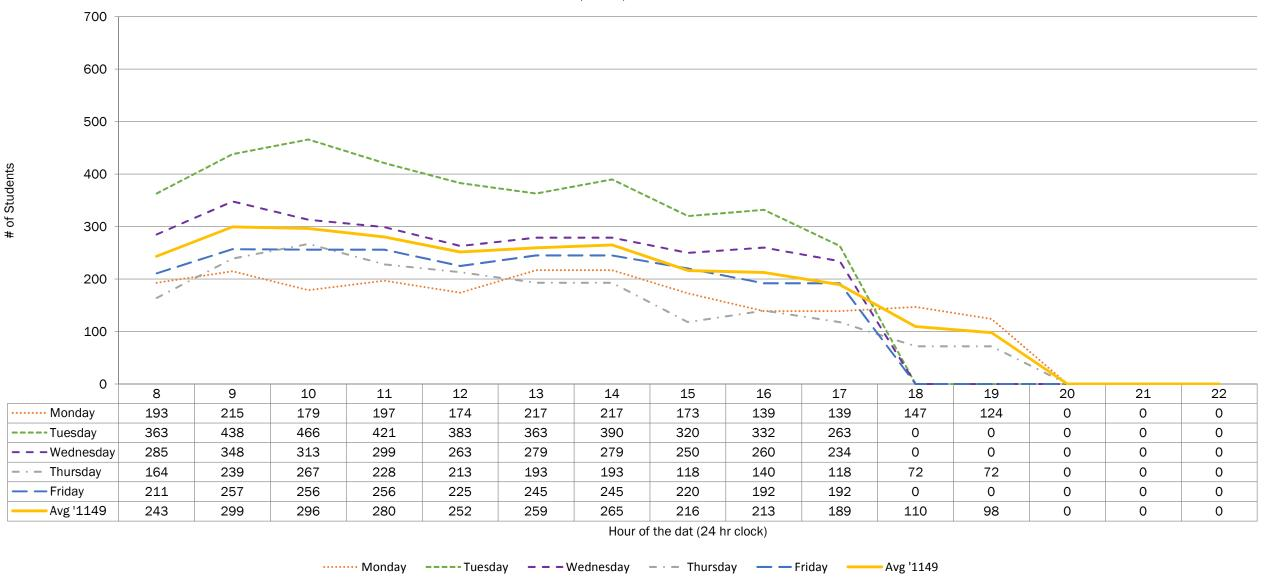


······· Monday ----- Tuesday - - - Wednesday - - Thursday - - Friday ---- Avg '1149

Fall 2014 (1149) Student Activity - Cobourg Campus Week Two Snapshot Includes Cobourg

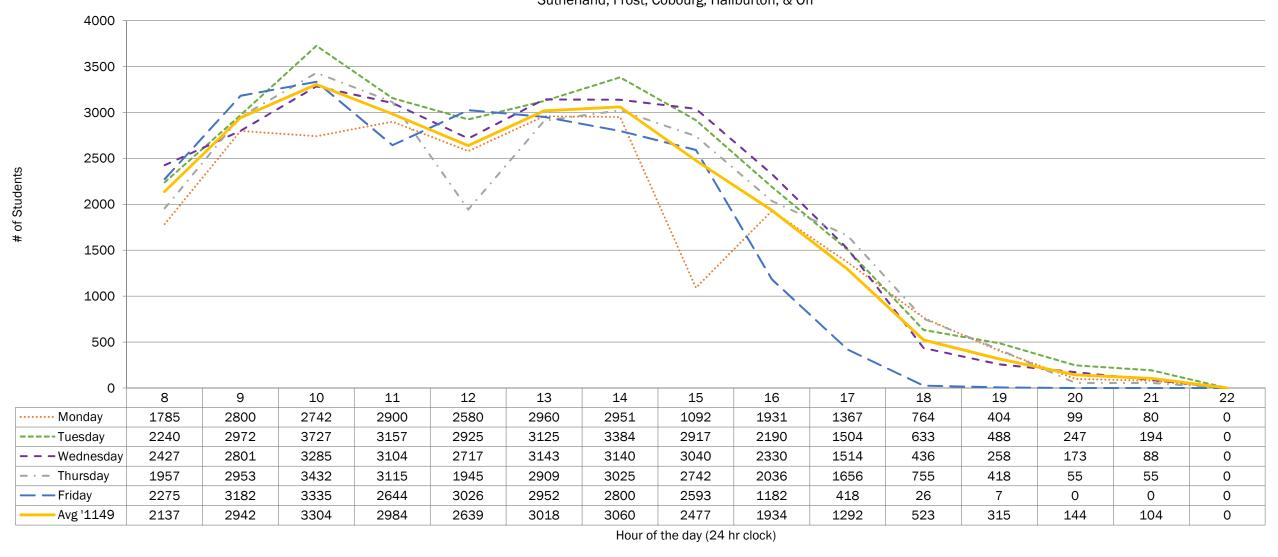


Fall 2014 (1149) Student Activity - Off Campus Week Two Snapshot Includes Off, PRHC, & PTBO Museum



Academic Operations

Fall 2014 (1149) Student Activity - All Campuses Week Two Snapshot Sutherland, Frost, Cobourg, Haliburton, & Off



······· Monday ----- Tuesday - - - Wednesday - - Thursday - - Friday - Avg '1149

Academic Operations