Sutherland

Sutherland

of classes

| Stud | Student count | | | | | | | | | |
|------|---------------|---------|-----------|----------|--------|-----------|--|--|--|--|
| Time | Monday | Tuesday | Wednesday | Thursday | Friday | Avg '1155 | | | | |
| 8 | 52 | 316 | 400 | 413 | 376 | 311 | | | | |
| 9 | 105 | 602 | 662 | 610 | 517 | 499 | | | | |
| 10 | 179 | 694 | 606 | 584 | 512 | 515 | | | | |
| 11 | 173 | 465 | 376 | 437 | 393 | 369 | | | | |
| 12 | 93 | 375 | 489 | 453 | 389 | 360 | | | | |
| 13 | 167 | 568 | 549 | 516 | 385 | 437 | | | | |
| 14 | 182 | 587 | 600 | 578 | 395 | 468 | | | | |
| 15 | 116 | 471 | 512 | 496 | 321 | 383 | | | | |
| 16 | 82 | 285 | 242 | 164 | 74 | 169 | | | | |
| 17 | 58 | 172 | 145 | 97 | 0 | 118 | | | | |
| 18 | 0 | 41 | 82 | 69 | 0 | 64 | | | | |
| 19 | 0 | 41 | 82 | 69 | 0 | 64 | | | | |
| 20 | 0 | 0 | 0 | 19 | 0 | 19 | | | | |
| 21 | 0 | 0 | 0 | 19 | 0 | 19 | | | | |
| 22 | 0 | 0 | 0 | 0 | 0 | 0 | | | | |

| Time | Monday | Tuesday | Wednesday | Thursday | Friday | Avg '1155 |
|------|--------|---------|-----------|----------|--------|-----------|
| 8 | 3 | 17 | 24 | 18 | 20 | 16 |
| 9 | 4 | 31 | 39 | 29 | 27 | 26 |
| 10 | 6 | 36 | 37 | 26 | 28 | 27 |
| 11 | 5 | 22 | 23 | 19 | 20 | 18 |
| 12 | 3 | 19 | 23 | 18 | 19 | 16 |
| 13 | 5 | 30 | 26 | 28 | 19 | 22 |
| 14 | 7 | 35 | 29 | 30 | 20 | 24 |
| 15 | 5 | 27 | 26 | 22 | 15 | 19 |
| 16 | 3 | 10 | 13 | 8 | 3 | 7 |
| 17 | 2 | 7 | 7 | 5 | 0 | 5 |
| 18 | 0 | 2 | 3 | 3 | 0 | 3 |
| 19 | 0 | 2 | 3 | 3 | 0 | 3 |
| 20 | 0 | 0 | 0 | 1 | 0 | 1 |
| 21 | 0 | 0 | 0 | 1 | 0 | 1 |
| 22 | 0 | 0 | 0 | 0 | 0 | 0 |
| Avg | 4 | 20 | 21 | 15 | 19 | |

Notes: FC_SPACE_UTL_VW - Space Utilization by Program View

385

121

Avg

Removed columns ACAD_PROG, FC_PRGM_ENRL, SCHEDULED_HRS, FC_PRGM_RM_UTL

323

374

Removed activity that began after May 22, 2015

Removed activity that ended before May 22, 2015

Consolidated Sutherland campus buildings (Brealey, Wellness, & KTTC)

Course start time that was not on the hour was rounded down (e.g. 8:20 to 8:00)

Course end time that was not on the hour was rounded up (e.g. 8:20 to 9:00)

395

Top 10% indicated by red cells and text

Avg. '1155 column Top 10% indicated by yellow cells and text

Does not include courses lists in the 'Sched. of Class data missing' tab

Does not include Facilities one off room bookings

<u>Frost</u>

<u>Frost</u>

Student count

| # of c | lasses |
|--------|--------|
|--------|--------|

| | one ooune | | | | | | | | | | | | |
|------|-----------|---------|-----------|----------|--------|-----------|------|--------|---------|-----------|----------|--------|-----------|
| Time | Monday | Tuesday | Wednesday | Thursday | Friday | Avg '1155 | Time | Monday | Tuesday | Wednesday | Thursday | Friday | Avg '1155 |
| 8 | 0 | 98 | 240 | 24 | 63 | 106 | | 3 0 | 2 | 4 | 1 | 2 | 2 |
| 9 | 37 | 148 | 204 | 100 | 133 | 124 | |) 13 | 16 | 17 | 16 | 17 | 16 |
| 10 | 37 | 180 | 204 | 127 | 99 | 129 | 1 |) 13 | 17 | 17 | 17 | 16 | 16 |
| 11 | 37 | 100 | 47 | 103 | 66 | 71 | 1 | L 13 | 16 | 14 | 16 | 15 | 15 |
| 12 | 14 | 107 | 140 | 47 | 79 | 77 | 1 | 2 1 | 4 | 3 | 3 | 4 | 3 |
| 13 | 37 | 102 | 255 | 163 | 75 | 126 | 1 | 3 13 | 15 | 19 | 18 | 15 | 16 |
| 14 | 37 | 156 | 205 | 148 | 75 | 124 | 1. | 13 | 17 | 19 | 17 | 15 | 16 |
| 15 | 23 | 95 | 123 | 134 | 42 | 83 | 1 | 5 12 | 15 | 18 | 16 | 13 | 15 |
| 16 | 0 | 61 | 58 | 20 | 0 | 46 | 1 | 6 0 | 3 | 2 | 1 | 0 | 2 |
| 17 | 0 | 15 | 0 | 0 | 0 | 15 | 1 | 7 0 | 13 | 0 | 12 | 0 | 13 |
| 18 | 6 | 15 | 6 | 0 | 0 | 9 | 1 | 3 2 | 13 | 2 | 12 | 0 | 7 |
| 19 | 6 | 15 | 6 | 0 | 0 | 9 | 1 |) 2 | 13 | 2 | 12 | 0 | 7 |
| 20 | 0 | 0 | 0 | 0 | 0 | 0 | 2 | 0 0 | 0 | 0 | 0 | 0 | 0 |
| 21 | 0 | 0 | 0 | 0 | 0 | 0 | 2 | L 0 | 0 | 0 | 0 | 0 | 0 |
| 22 | 0 | 0 | 0 | 0 | 0 | 0 | 2 | 2 0 | 0 | 0 | 0 | 0 | 0 |
| Avg | 26 | 91 | 135 | 96 | 79 | | Avg | 9 | 12 | 11 | 12 | 12 | |

Notes: FC_SPACE_UTL_VW - Space Utilization by Program View

Removed columns ACAD_PROG, FC_PRGM_ENRL, SCHEDULED_HRS, FC_PRGM_RM_UTL

Removed activity that began after May 22, 2015

Removed activity that ended before May 22, 2015

Consolidated Lindsay campus buildings (Frost, Heavy Equipment, Law & Arbour, Fieldhouse, & Resource Drilling)

Course start time that was not on the hour was rounded down (e.g. 8:20 to 8:00)

Course end time that was not on the hour was rounded up (e.g. 8:20 to 9:00)

Top 10% indicated by red cells and text

Avg. '1155 column Top 10% indicated by yellow cells and text

Does not include courses lists in the 'Sched. of Class data missing' tab

Does not include Facilities one off room bookings

<u>Cobourg</u>

<u>Cobourg</u>

Student count

| # | of | classes |
|---|----|---------|
| | | |

| Time | Monday | Tuesday | Wednesday | Thursday | Friday | Avg '1155 | | Time | Monday | Tuesday | Wednesday | Thursday | Friday |
|------|--------|---------|-----------|----------|--------|-----------|--|------|--------|---------|-----------|----------|--------|
| 8 | 0 | 0 | 0 | 0 | 0 | 0 | | 8 | 0 | 0 | 1 | 0 | |
| 9 | 34 | 36 | 35 | 35 | 61 | 40 | | 9 | 11 | 11 | 13 | 12 | |
| 10 | 23 | 36 | 35 | 35 | 61 | 38 | | 10 | 11 | 11 | 13 | 12 | |
| 11 | 23 | 36 | 35 | 35 | 61 | 38 | | 11 | 11 | 11 | 13 | 12 | |
| 12 | 3 | 13 | 35 | 35 | 3 | 18 | | 12 | 3 | 10 | 9 | 12 | |
| 13 | 14 | 33 | 35 | 35 | 45 | 32 | | 13 | 4 | 11 | 0 | 12 | |
| 14 | 14 | 33 | 35 | 35 | 45 | 32 | | 14 | 4 | 11 | 0 | 12 | |
| 15 | 0 | 20 | 22 | 22 | 0 | 21 | | 15 | 0 | 1 | 0 | 2 | |
| 16 | 0 | 0 | 22 | 22 | 0 | 22 | | 16 | 0 | 0 | 0 | 2 | |
| 17 | 0 | 0 | 24 | 22 | 0 | 23 | | 17 | 0 | 0 | 0 | 2 | |
| 18 | 0 | 0 | 24 | 22 | 0 | 23 | | 18 | 0 | 2 | 0 | 4 | |
| 19 | 0 | 0 | 2 | 0 | 0 | 2 | | 19 | 0 | 2 | 0 | 2 | |
| 20 | 0 | 0 | 2 | 0 | 0 | 2 | | 20 | 0 | 0 | 0 | 0 | |
| 21 | 0 | 0 | 0 | 0 | 0 | 0 | | 21 | 0 | 0 | 0 | 0 | |
| 22 | 0 | 0 | 0 | 0 | 0 | 0 | | 22 | 0 | 0 | 0 | 0 | |
| Avg | 19 | 30 | 26 | 30 | 46 | | | Avg | 7 | 8 | 10 | 8 | |

Notes: FC_SPACE_UTL_VW - Space Utilization by Program View

Removed columns ACAD_PROG, FC_PRGM_ENRL, SCHEDULED_HRS, FC_PRGM_RM_UTL

Removed activity that began after May 22, 2015

Removed activity that ended before May 22, 2015

Course start time that was not on the hour was rounded down (e.g. 8:20 to 8:00)

Course end time that was not on the hour was rounded up (e.g. 8:20 to 9:00)

Top 10% indicated by red cells and text

Avg. '1155 column Top 10% indicated by yellow cells and text

Does not include courses lists in the 'Sched. of Class data missing' tab

Does not include Facilities one off room bookings

Concurrent room bookings included (marginally inflates student count)

Avg '1155

1

12

12 12

7

8 8

2

2

2 3

2 0

0

0

0

12

12

12

1 3

3

0

0 0

0 0

0 0

0

7

Haliburton

Haliburton

Student count

of classes

| | | | | | | | | <i>#</i> 01 | uas |
|------|--------|---------|-----------|----------|--------|-----------|--|-------------|-----|
| Time | Monday | Tuesday | Wednesday | Thursday | Friday | Avg '1155 | | Time | Mor |
| 8 | 0 | 0 | 0 | 0 | 0 | 0 | | 8 | |
| 9 | 0 | 0 | 0 | 0 | 0 | 0 | | 9 | |
| 10 | 0 | 0 | 0 | 0 | 0 | 0 | | 10 | |
| 11 | 0 | 0 | 0 | 0 | 0 | 0 | | 11 | |
| 12 | 0 | 0 | 0 | 0 | 0 | 0 | | 12 | |
| 13 | 0 | 0 | 0 | 0 | 0 | 0 | | 13 | |
| 14 | 0 | 0 | 0 | 0 | 0 | 0 | | 14 | |
| 15 | 0 | 0 | 0 | 0 | 0 | 0 | | 15 | |
| 16 | 0 | 0 | 0 | 0 | 0 | 0 | | 16 | |
| 17 | 0 | 0 | 0 | 0 | 0 | 0 | | 17 | |
| 18 | 0 | 0 | 0 | 0 | 0 | 0 | | 18 | |
| 19 | 0 | 0 | 0 | 0 | 0 | 0 | | 19 | |
| 20 | 0 | 0 | 0 | 0 | 0 | 0 | | 20 | |
| 21 | 0 | 0 | 0 | 0 | 0 | 0 | | 21 | |
| 22 | 0 | 0 | 0 | 0 | 0 | 0 | | 22 | |
| Avg | | | | | | | | Avg | |
| | | | | | | | | | |

| Time | Monday | Tuesday | Wednesday | Thursday | Friday | Avg '1155 |
|------|--------|---------|-----------|----------|--------|-----------|
| 8 | 0 | 0 | 0 | 0 | 0 | 0 |
| 9 | 0 | 0 | 0 | 0 | 0 | 0 |
| 10 | 0 | 0 | 0 | 0 | 0 | 0 |
| 11 | 0 | 0 | 0 | 0 | 0 | 0 |
| 12 | 0 | 0 | 0 | 0 | 0 | 0 |
| 13 | 0 | 0 | 0 | 0 | 0 | 0 |
| 14 | 0 | 0 | 0 | 0 | 0 | 0 |
| 15 | 0 | 0 | 0 | 0 | 0 | 0 |
| 16 | 0 | 0 | 0 | 0 | 0 | 0 |
| 17 | 0 | 0 | 0 | 0 | 0 | 0 |
| 18 | 0 | 0 | 0 | 0 | 0 | 0 |
| 19 | 0 | 0 | 0 | 0 | 0 | 0 |
| 20 | 0 | 0 | 0 | 0 | 0 | 0 |
| 21 | 0 | 0 | 0 | 0 | 0 | 0 |
| 22 | 0 | 0 | 0 | 0 | 0 | 0 |
| Avg | | | | | | |

Notes: FC_SPACE_UTL_VW - Space Utilization by Program View

Removed columns ACAD_PROG, FC_PRGM_ENRL, SCHEDULED_HRS, FC_PRGM_RM_UTL

Removed activity that began after May 22, 2015

Removed activity that ended before May 22, 2015

Course start time that was not on the hour was rounded down (e.g. 8:20 to 8:00)

Course end time that was not on the hour was rounded up (e.g. 8:20 to 9:00)

Top 10% indicated by red cells and text

Avg. '1155 column Top 10% indicated by yellow cells and text

Does not include courses lists in the 'Sched. of Class data missing' tab

Does not include Facilities one off room bookings

Off

of classes

<u>Off</u>

Avg

| Stud | lent count | | | | | |
|------|------------|---------|-----------|----------|--------|-----------|
| Time | Monday | Tuesday | Wednesday | Thursday | Friday | Avg '1155 |
| 8 | 50 | 83 | 75 | 0 | 44 | 63 |
| 9 | 50 | 83 | 98 | 0 | 44 | 69 |
| 10 | 50 | 83 | 98 | 23 | 44 | 60 |
| 11 | 50 | 83 | 98 | 47 | 54 | 66 |
| 12 | 50 | 83 | 75 | 0 | 44 | 63 |
| 13 | 50 | 111 | 75 | 23 | 44 | 61 |
| 14 | 73 | 106 | 98 | 23 | 44 | 69 |
| 15 | 73 | 106 | 98 | 23 | 44 | 69 |
| 16 | 73 | 106 | 98 | 81 | 44 | 80 |
| 17 | 73 | 106 | 98 | 23 | 44 | 69 |
| 18 | 0 | 23 | 0 | 0 | 0 | 23 |
| 19 | 0 | 23 | 0 | 0 | 0 | 23 |
| 20 | 0 | 23 | 0 | 0 | 0 | 23 |
| 21 | 0 | 23 | 0 | 0 | 0 | 23 |
| 22 | 0 | 0 | 0 | 0 | 0 | 0 |

| 5 | Time | Monday | Tuesday | Wednesday | Thursday | Friday | Avg '1155 |
|----|------|--------|---------|-----------|----------|--------|-----------|
| 63 | 8 | 3 | 4 | 4 | 0 | 2 | 3 |
| 69 | 9 | 3 | 4 | 5 | 0 | 2 | 4 |
| 60 | 10 | 3 | 4 | 5 | 1 | 2 | 3 |
| 66 | 11 | 3 | 4 | 5 | 2 | 3 | 3 |
| 63 | 12 | 3 | 4 | 0 | 0 | 2 | 3 |
| 61 | 13 | 3 | 5 | 0 | 1 | 2 | 3 |
| 69 | 14 | 4 | 5 | 0 | 1 | 2 | 3 |
| 69 | 15 | 4 | 5 | 0 | 1 | 2 | 3 |
| 80 | 16 | 4 | 5 | 0 | 3 | 2 | 4 |
| 69 | 17 | 4 | 5 | 0 | 1 | 2 | 3 |
| 23 | 18 | 0 | 1 | 0 | 0 | 0 | 1 |
| 23 | 19 | 0 | 1 | 0 | 0 | 0 | 1 |
| 23 | 20 | 0 | 1 | 0 | 0 | 0 | 1 |
| 23 | 21 | 0 | 1 | 0 | 0 | 0 | 1 |
| 0 | 22 | 0 | 0 | 0 | 0 | 0 | 0 |
| | Avg | 3 | 4 | 5 | 1 | 2 | |

Notes: FC_SPACE_UTL_VW - Space Utilization by Program View

74

59

Removed columns ACAD_PROG, FC_PRGM_ENRL, SCHEDULED_HRS, FC_PRGM_RM_UTL

35

45

Removed activity that began after May 22, 2015

Removed activity that ended before May 22, 2015

Consolidated Off campus buildings (Off, PRHC)

Course start time that was not on the hour was rounded down (e.g. 8:20 to 8:00)

Course end time that was not on the hour was rounded up (e.g. 8:20 to 9:00)

91

Top 10% indicated by red cells and text

Avg. '1155 column Top 10% indicated by yellow cells and text

Does not include courses lists in the 'Sched. of Class data missing' tab

Does not include Facilities one off room bookings

All Campuses

All Campuses # of classes

| Student count |
|---------------|
|---------------|

| Stud | Student count | | | | | | | | | | | |
|------|---------------|---------|-----------|----------|--------|-----------|--|--|--|--|--|--|
| Time | Monday | Tuesday | Wednesday | Thursday | Friday | Avg '1155 | | | | | | |
| 8 | 102 | 497 | 715 | 437 | 483 | 447 | | | | | | |
| 9 | 226 | 869 | 999 | 745 | 755 | 719 | | | | | | |
| 10 | 289 | 993 | 943 | 769 | 716 | 742 | | | | | | |
| 11 | 283 | 684 | 556 | 622 | 574 | 544 | | | | | | |
| 12 | 160 | 578 | 739 | 535 | 515 | 505 | | | | | | |
| 13 | 268 | 814 | 914 | 737 | 549 | 656 | | | | | | |
| 14 | 306 | 882 | 938 | 784 | 559 | 694 | | | | | | |
| 15 | 212 | 692 | 755 | 675 | 407 | 548 | | | | | | |
| 16 | 155 | 452 | 420 | 287 | 118 | 286 | | | | | | |
| 17 | 131 | 293 | 267 | 142 | 44 | 175 | | | | | | |
| 18 | 6 | 79 | 112 | 91 | 0 | 72 | | | | | | |
| 19 | 6 | 79 | 90 | 69 | 0 | 61 | | | | | | |
| 20 | 0 | 23 | 2 | 19 | 0 | 15 | | | | | | |
| 21 | 0 | 23 | 0 | 19 | 0 | 21 | | | | | | |
| 22 | 0 | 0 | 0 | 0 | 0 | 0 | | | | | | |

| Time | Monday | Tuesday | Wednesday | Thursday | Friday | Avg '1155 |
|------|--------|---------|-----------|----------|--------|-----------|
| 8 | 6 | 23 | 33 | 19 | 24 | 21 |
| 9 | 31 | 62 | 74 | 57 | 58 | 56 |
| 10 | 33 | 68 | 72 | 56 | 58 | 57 |
| 11 | 32 | 53 | 55 | 49 | 50 | 48 |
| 12 | 10 | 37 | 35 | 33 | 26 | 28 |
| 13 | 25 | 61 | 45 | 59 | 39 | 46 |
| 14 | 28 | 68 | 48 | 60 | 40 | 49 |
| 15 | 21 | 48 | 44 | 41 | 30 | 37 |
| 16 | 7 | 18 | 15 | 14 | 5 | 12 |
| 17 | 6 | 25 | 7 | 20 | 2 | 12 |
| 18 | 2 | 18 | 5 | 19 | 0 | 11 |
| 19 | 2 | 18 | 5 | 17 | 0 | 11 |
| 20 | 0 | 1 | 0 | 1 | 0 | 1 |
| 21 | 0 | 1 | 0 | 1 | 0 | 1 |
| 22 | 0 | 0 | 0 | 0 | 0 | 0 |
| Avg | 17 | 36 | 37 | 32 | 33 | |

Notes: FC_SPACE_UTL_VW - Space Utilization by Program View

497

179

Avg

Removed columns ACAD_PROG, FC_PRGM_ENRL, SCHEDULED_HRS, FC_PRGM_RM_UTL

424

472

Removed activity that began after May 22, 2015

Removed activity that ended before May 22, 2015

Summation of all activity - Sutherland, Frost, Cobourg, Haliburton, Off campuses

573

Course start time that was not on the hour was rounded down (e.g. 8:20 to 8:00)

Course end time that was not on the hour was rounded up (e.g. 8:20 to 9:00)

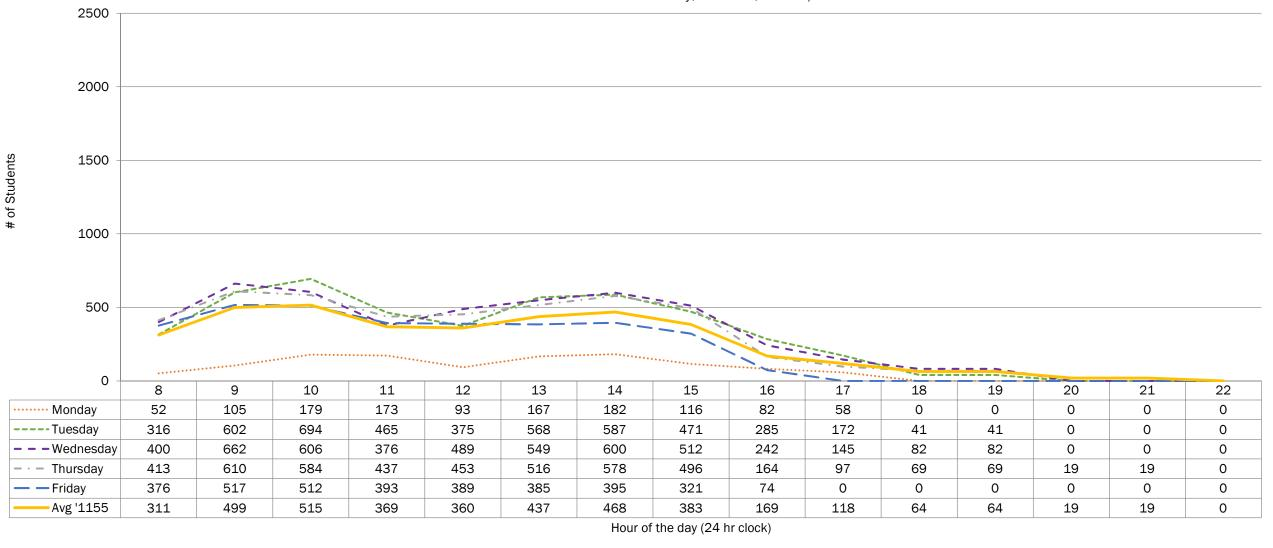
Top 10% indicated by red cells and text

Avg. '1155 column Top 10% indicated by yellow cells and text

Does not include courses lists in the 'Sched. of Class data missing' tab

Does not include Facilities one off room bookings

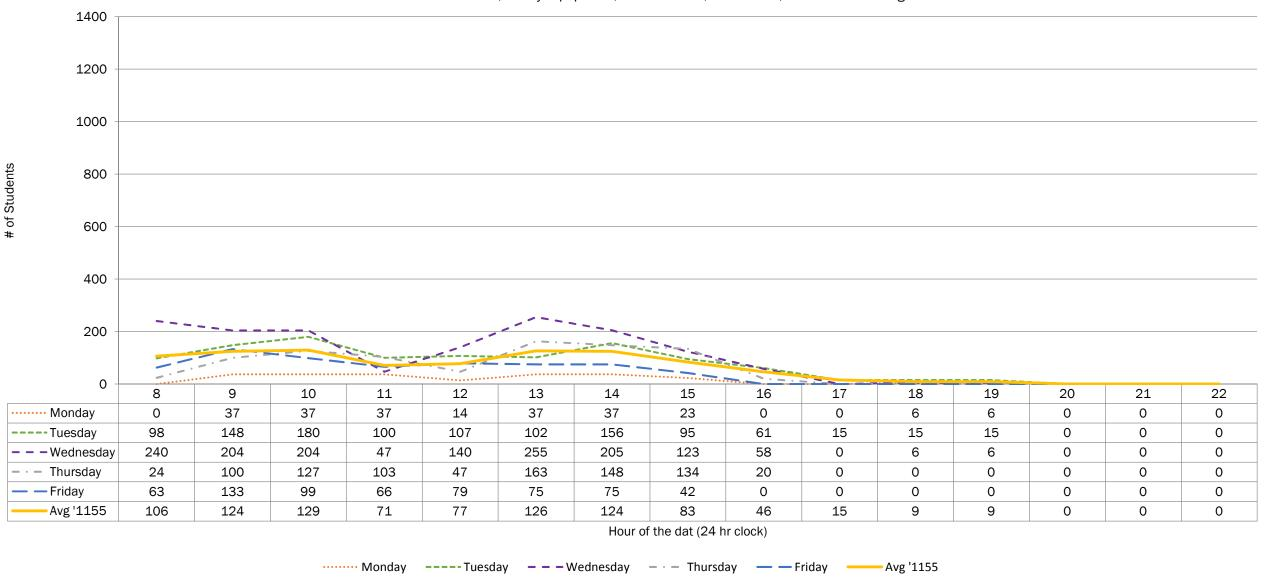
Spring 2015 (1155) Student Activity - Sutherland Campus Week Two Snapshot Includes Brealey, Wellness, & KTTC)



------ Tuesday ----- Tuesday ---- Wednesday ---- Thursday ------ Friday ------ Avg '1155

Academic Operations

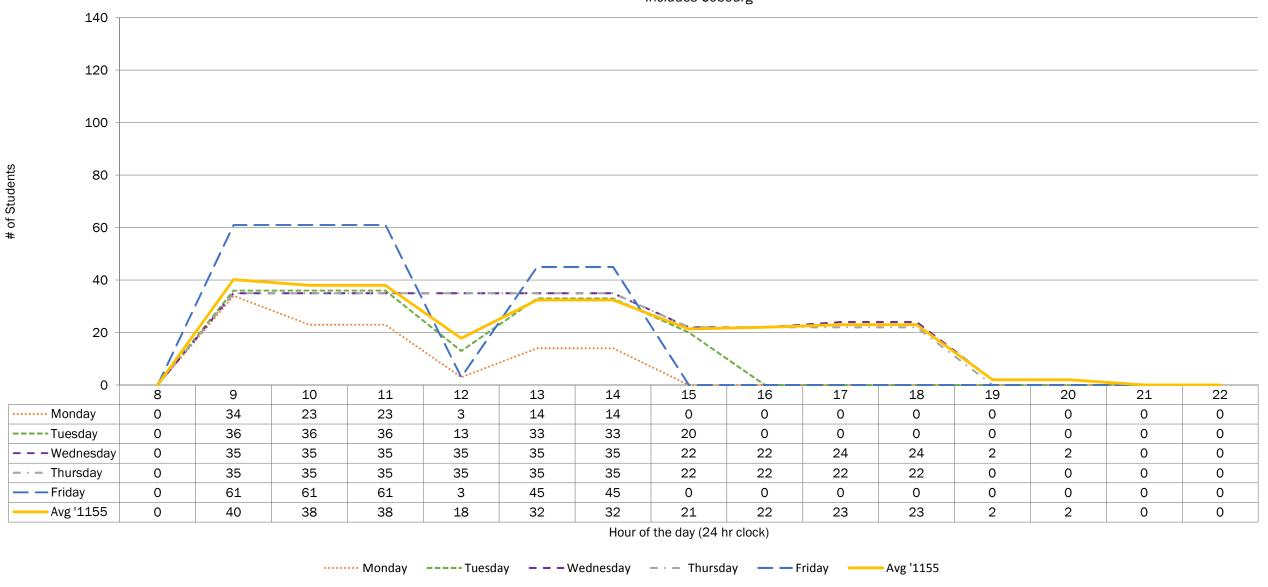
Spring 2015 (1155) Student Activity - Frost Campus Week Two Snapshot Includes Frost, Heavy Equipment, Law & Arbour, Fieldhouse, & Resource Drilling



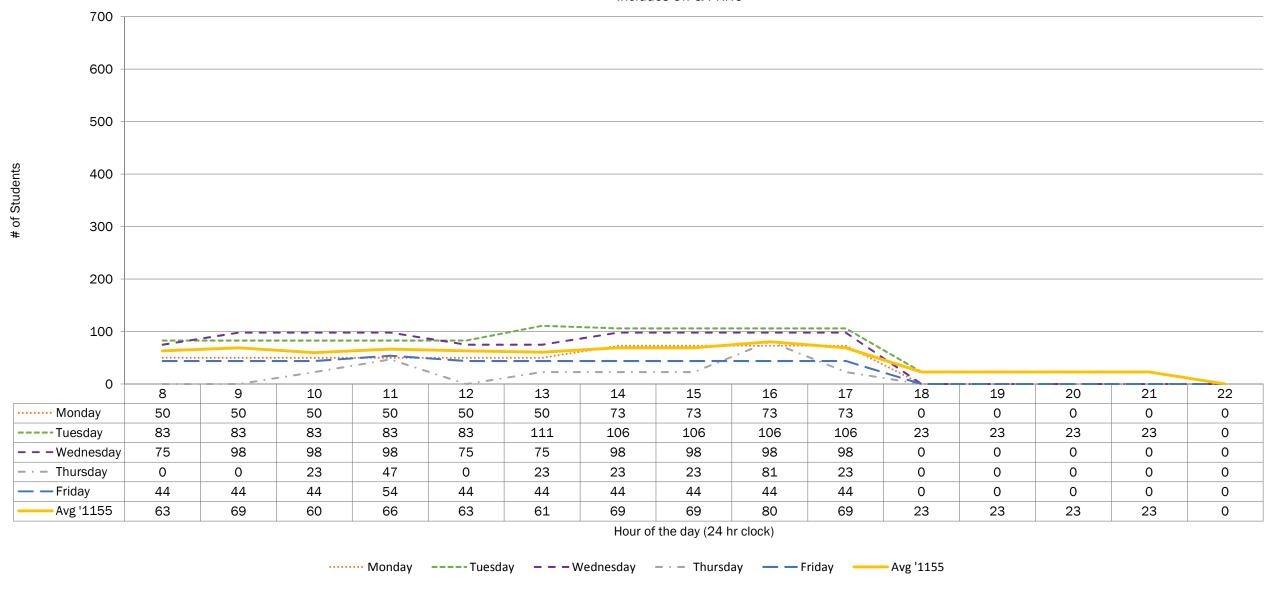
Extract: CSTST, June 21, 2015

Academic Operations

Spring 2015 (1155) Student Activity - Cobourg Campus Week Two Snapshot Includes Cobourg



Spring 2015 (1155) Student Activity - Off Campus Week Two Snapshot Includes Off & PRHC



Spring 2015 (1155) Student Activity - All Campuses Week Two Snapshot Sutherland, Frost, Cobourg, Haliburton, & Off

